# Peterborough Police Service Board Public Meeting Agenda: March 18, 2025 - 1:00 PM

### (Held in the Hugh Waddell Boardroom and Via Teams)

#### 1. <u>Welcome</u>

The Chair will call the meeting to order.

### 2. Land Acknowledgement

We respectfully acknowledge that we are on the treaty and traditional territory of the Mississauga Anishinaabeg. We offer our gratitude to the First Peoples for their care for, and teachings about, our earth and our relations. May we honour those teachings.

#### 3. <u>Approval of the Agenda</u>

Moved by Seconded by

That the agenda of the Peterborough Police Service Board's public meeting of March 18, 2025 be approved as **circulated/amended.** –

### 4. Declaration of Conflict of Interest

A declaration of conflict of interest was/was not noted.

#### 5. <u>Approval of the Minutes</u>

Moved by Seconded by

- a) That the Minutes of the February 18, 2025 Peterborough Police Service Board public meeting be approved as **circulated/amended**.
- b) That the Minutes of the March 3, 2025 Peterborough Police Service Board special public meeting be approved as **circulated/amended**.-

### **Delegations and Presentations**

6. <u>Electronic Crime Unit</u>

Moved by Seconded by

That the Board receive the presentation and information from members of the Electronic Crime Unit. -

### Regular Portion of the Meeting

7. <u>Chief's Remarks</u>

Moved by Seconded by

That the Board receive the Chief's verbal remarks. -

8. <u>Chair's Remarks</u>

Moved by Seconded by

That the Board receive the Chair's verbal remarks. -

### 9. Policing Advisor/Liaison Remarks – Cavan Monaghan & Lakefield

Moved by Seconded by

a) That the Board receive the Cavan Monaghan Policing Advisor/Liaison's verbal remarks. –

Moved by Seconded by

b) That the Board receive the Lakefield Policing Advisor/Liaison's verbal remarks. –

### 10. <u>Correspondence</u>

Nil

### Reports to be Received for Information

### 11. Administrative Police Facility Update (Standing Item)

Moved by Seconded by

That the Board receive the verbal update regarding the new administrative police facility at 1421 Lansdowne Street from Chief Betts. –

### 12. <u>Safer Public Spaces Initiative – Update</u>

Moved by Seconded by

That the Board receive the Safer Public Spaces initiative update from Chief Betts. -

### 13. <u>Community F.I.R.S.T. Initiative - Update</u>

Moved by Seconded by

That the Board receive the Community F.I.R.S.T. initiative update from Chief Betts. –

### 14. Fourth Quarter Occurrence Statistics (All Violations) Report

Moved by Seconded by

That the Board receive the 2024 Fourth Quarter Occurrence Statistics (All Violations) Report from Inspector Ralph and Chief Betts. –

### 15. Fourth Quarter Contract Policing Reports: Cavan Monaghan and Lakefield

a) <u>Cavan Monaghan</u>

Moved by Seconded by

That the Board receive the 2024 Fourth Quarter Policing Report for Cavan Monaghan Township from Inspector Ralph and Chief Betts. –

b) Lakefield

Moved by Seconded by

That the Board receive the 2024 Fourth Quarter Policing Report for the Ward of Lakefield from Inspector Ralph and Chief Betts. –

### 16. Fourth Quarter Crime Statistics Report

Moved by Seconded by

That the Board receive the 2024 Fourth Quarter Crime Statistics Report from Inspector Elliott and Chief Betts. –

### 17. Annual Collection of Identifying Information in Certain Circumstances Report

Moved by Seconded by

That the Board receive the 2024 Annual Collection of Identifying Information in Certain Circumstances Report from Inspector Elliott and Chief Betts. –

### 18. <u>Annual Joint Forces Operations Report</u>

Moved by Seconded by

That the Board receive the 2024 Joint Forces Operations Report from Inspector Elliott and Chief Betts. -

### 19. Annual Internal Task Force Operations Report

Moved by Seconded by

That the Board receive the 2024 Annual Internal Task Force Operations Report from Inspector Elliott and Chief Betts. –

### 20. Annual Purge of Peterborough Police Service Records Report

Moved by Seconded by

That the Board receive the 2024 Annual Purge of Peterborough Police Service Records Report from Niquel Pritchard-Pataki, Manager of Strategic Risk Management Services, and Chief Betts. -

### Reports Requiring Discussion and/or Decision

Nil

Committee Reports

Nil

### Unfinished Business

## 21. Public Announcement of the Auction Fund Grant

Moved by Seconded by

That the Board receive the announcement regarding an Auction Fund grant to Trent University (Camp fYrefly) from the Executive Assistant. –

New Business

Nil

## 22. <u>Approval To Go In-Camera</u>

Moved by Seconded by

That the Peterborough Police Service Board move into closed session for consideration of confidential matters pursuant to Section 44(a) through (I) of the *Community Safety and Policing Act, 2019,* including, but not limited to, for subject matter related to potential litigation, human resources matters and legal matters that are subject to solicitor-client privilege. –

### 23. Ratification and Adjournment

Moved by Seconded by

That the Board ratify all actions of today's date and the public meeting be adjourned. –

# Peterborough Police Service Board

# February 18, 2025 – Public Minutes

Minutes of the public meeting of the Peterborough Police Service Board held in the Hugh Waddell Boardroom and via Teams.

<b>Members Present:</b> (In the Boardroom)	Mary ten Doeschate, Chair Mayor Jeff Leal Councillor Gary Baldwin Steve Girardi
<b>Also Present:</b> (In the Boardroom)	Stuart Betts, Chief of Police Jamie Hartnett, Deputy Chief of Police Lisa Wilson, Executive Assistant to the Board
<b>Guest Present:</b> (In the Boardroom)	Councillor John Boyko, Lakefield Policing Liaison
Regrets:	Drew Merrett, Vice-Chair Hank Zehr, Policing Advisor, SOLGEN Mayor Matthew Graham, Cavan Monaghan Policing Liaison

### 1. <u>Welcome</u>

The Chair will call the meeting to order at 1:05 pm.

### 2. Land Acknowledgement

We respectfully acknowledge that we are on the treaty and traditional territory of the Mississauga Anishinaabeg. We offer our gratitude to the First Peoples for their care for, and teachings about, our earth and our relations. May we honour those teachings.

## 3. <u>Approval of the Agenda</u>

Moved by Steve Girardi Seconded by Gary Baldwin

That the agenda of the Peterborough Police Service Board's public meeting of February 18, 2025 be approved as circulated. –

CARRIED

## 4. Declaration of Conflict of Interest

A declaration of conflict of interest was not noted.

## 5. <u>Approval of the Minutes</u>

Moved by Gary Baldwin Seconded by Steve Girardi

That the Minutes of the January 21, 2025 Peterborough Police Service Board public meeting be approved as circulated. –

CARRIED

### 6. Internet Child Exploitation (ICE) Unit

Moved by Jeff Leal Seconded by Steve Girardi

That the Board receive the presentation and information from members of the Internet Child Exploitation Unit. – CARRIED

7. <u>Chief's Remarks</u>

Moved by Gary Baldwin Seconded by Jeff Leal

That the Board receive the Chief's verbal remarks. – CARRIED

8. Chair's Remarks

Nil

- 9. Policing Advisor/Liaison Remarks Cavan Monaghan & Lakefield
  - a) That the Board receive the Cavan Monaghan Policing Advisor/Liaison's verbal remarks. –

Nil

Moved by Jeff Leal Seconded by Steve Girardi

b) That the Board receive the Lakefield Policing Advisor/Liaison's verbal remarks from Councillor John Boyko. –

CARRIED

#### 10. <u>Correspondence</u>

Moved by Gary Baldwin Seconded by Jeff Leal

That the following correspondence be received as one omnibus motion:

- a) <u>Ministry of the Solicitor General</u>
  - i) Memo dated January 23, 2025 re: Ontario Regulation 87/24 Guidance Document. –

CARRIED

11. Administrative Police Facility Update (Standing Item)

Moved by Jeff Leal Seconded by Steve Girardi

That the Board receive the verbal update regarding the new administrative police facility at 1421 Lansdowne Street from Chief Betts. –

CARRIED

## 12. Annual Complaints Report

Moved by Gary Baldwin Seconded by Jeff Leal

That the Board receive the 2024 Annual Complaints Report from Staff Sergeant Ryan Wilson, and Chief Betts. – CARRIED

## 13. Annual Use of Force Report

Moved by Jeff Leal Seconded by Gary Baldwin

That the Board receive the 2024 Annual Use of Force Report from Training Sergeant Hickey, and Chief Betts. – CARRIED

### 14. Annual Strip Search Report

Moved by Gary Baldwin Seconded by Jeff Leal

That the Board receive the 2024 Annual Strip Search Report from Niquel Pritchard-Pataki, Manager of Strategic Risk Management Services, and Chief Betts. –

CARRIED

## 15. <u>Annual Employee and Family Assistance Program Report</u>

Moved by Gary Baldwin Seconded by Jeff Leal

That the Board receive the 2024 Annual Employee and Family Assistance Program Report from Lisa Smith, Manager of People Services, and Chief Betts. – CARRIED

#### 16. Annual Armoured Rescue Vehicle Usage Report

Moved by Steve Girardi Seconded by Jeff Leal

That the Board receive the 2024 Annual Armoured Rescue Vehicle Usage Report from Inspector Ralph, and Chief Betts. -

CARRIED

## 17. <u>Approval To Go In-Camera</u>

Moved by Gary Baldwin Seconded by Jeff Leal

That the Peterborough Police Service Board move into closed session for consideration of confidential matters pursuant to Section 44(a) through (I) of the *Community Safety and Policing Act, 2019,* including, but not limited to, for subject matter related to potential litigation, human resources matters and legal matters that are subject to solicitor-client privilege. –

CARRIED

The Chair recessed the public meeting at 2:24 pm.

The Chair reconvened the public meeting at 4:17 pm.

18. Ratification and Adjournment

Moved by Jeff Leal Seconded by Steve Girardi

That the Board ratify all actions of today's date and the public meeting be adjourned at 4:18 pm. – CARRIED

Read and approved this 18<sup>th</sup> day of March, 2025.

Lisa Wilson, Executive Assistant

Mary ten Doeschate, Chair

# Peterborough Police Service Board

# March 3, 2025 – Special Public Minutes

Minutes of the special public meeting of the Peterborough Police Service Board held at City Hall, 500 George Street, Peterborough.

<b>Members Present:</b> (In the Boardroom)	Mary ten Doeschate, Chair Drew Merrett, Vice-Chair Mayor Jeff Leal Councillor Gary Baldwin Steve Girardi
Also Present:	Lisa Wilson, Executive Assistant to the Board
(In the Boardroom)	Woody McKaig, Board Counsel

### 1. <u>Welcome</u>

The Chair called the meeting to order at 5:08 pm.

2. <u>Approval of the Agenda</u>

Moved by Jeff Leal Seconded by Drew Merrett

That the agenda of the Peterborough Police Service Board's special public meeting of March 3, 2025 be approved as circulated. –

CARRIED

### 3. Declaration of Conflict of Interest

A declaration of conflict of interest was not noted.

4. <u>Approval To Go In-Camera</u>

Moved by Jeff Leal Seconded by Drew Merrett

That the Peterborough Police Service Board move into closed session for consideration of confidential matters pursuant to Section 44(a) through (I) of the *Community Safety and Policing Act*, including, but not limited to, for subject matter related to potential litigation, human resources matters and legal matters that are subject to solicitor-client privilege. –

## CARRIED

The Chair recessed the public meeting at 5:09 pm.

The Chair reconvened the public meeting at 6:34 pm.

5. <u>Ratification and Adjournment</u>

Moved by Steve Girardi Seconded by Gary Baldwin

That the Board ratify all actions of today's date and the public meeting be adjourned at 6:35 pm. –

CARRIED

Read and approved this 18<sup>th</sup> day of March, 2025.

Lisa Wilson, Executive Assistant

Mary ten Doeschate, Chair

Peterborough Police Service Board - Board Report



# **Public Session**

То:	Chair and Members of the Peterborough Police Service Board
From:	Craig Ralph, Inspector of Operations
Report Date:	Wednesday, February 19, 2025
Meeting Date:	Tuesday, March 18, 2025
Subject:	Q4 2024 Occurrence Stats – All Violations

### Purpose

This Report has been prepared to inform the Board of the fourth quarter of 2024 Occurrence Stats – All Violations, which includes all criminal offences and noncriminaloffence calls in which Peterborough Police Service responded.

### Recommendation

It is recommended that the Board receive this Report for their information.

### Strength Impact

None

### Budget and Financial Implications

None

### Work Load

In the fourth quarter of 2024, Peterborough experienced a total of 10,380 reported occurrence stats (All Violations) calls for service, reflecting a 5.7 % increase compared to the 9,816 reported during the same period in 2023.

There were 8,249 noncriminal-offence calls in the fourth quarter of 2024, marking a 3.8% increase from the 7,940 non-offence calls reported during the same period in 2023.

#### Page 1 of 3

#### Community Services

The Community Services Unit has dedicated officers assigned to Peterborough schools, where they collaborate with staff to create and maintain a supportive learning environment that is safe and accepting for all students and staff. Their efforts aim to foster a positive school climate and address any issues that may arise, ensuring the well-being and security of the entire school community.

During the fourth quarter of 2024, Community Services Officers conducted 240 visits to Peterborough schools and facilitated 67 lockdown drills during the school year.

#### Traffic Safety

In the fourth quarter of 2024, a total of 890 Provincial Offence Notices (PONs) were issued. Contributing to this total was the Traffic Unit's effort, which included conducting traffic details in Peterborough.

Five-year Provincial Offence Notices fourth quarter summary:

2020	2021	2022	2023	2024	+/- % 2023/2024
2,743	2,192	2,069	954	890	-6.7%

In the fourth quarter of 2024, there were 725 reported motor vehicle collisions, marking a 2.1% increase from the 710 colisions reported during the same period in 2023.

Eleven R.I.D.E. details were conducted in the fourth quarter of 2024 for peterborough, Lakefield, and Cavan Monaghan, there were 776 vehicles checked, 35 roadside tests administered, three failed roadsides, and three 90 day suspensions being issued.

#### Summary

Five-year comparison of reported Occurrence Stats (All Violations) for Offence and Non-Offence calls for service in Peterborough for the fourth quarter:

2020	2021	2022	2023	2024	+/- % 2023/2024
9,988	10,348	9,305	9,816	10,380	+ 5.7%

Please see the attached appendix for a complete listing of the fourth quarter of 2024 Occurrence Stats – All Violations.



- Prepared by: Craig Ralph, Inspector of Operations
- Reviewed by: Jamie Hartnett, Deputy Chief of Police
- Submitted by: Stuart Betts, Chief of Police

## **Occurrence Stats (All Violations)**

All Code		I					Cleara		24/12/31
Violati	on group - Unknown	Reported	Unfounded	Not Actual cleared		By Charge			Complete Solved
8532	Suspicious vehicle	83	0	83	0	0	0	0.0%	45
8533 00	30 Firearms - Property Disposal/Destruction	7	0	7	0	0	0	0.0%	10
8534	Criminal Record Check - Master Code	3	0	3	0	0	0	0.0%	3
8535	Trouble with Youth	74	0	74	0	0	0	0.0%	60
8538	Safe Streets Act	1	0	1	0	1	0	100.0%	0
8543 00	05 Executed Warrant - Bench	87	0	87	0	1	0	1.1%	116
8543 00	10 Executed Warrant - Committal	4	0	4	0	0	0	0.0%	5
8543 00	50 Executed Warrant - Witness	2	0	2	0	0	0	0.0%	2
8543 00	60 Executed Warrant - In First Instance (Person)	123	0	123	0	1	0	0.8%	141
8543 00	65 Executed Warrant - Probation and Parole	0	0	0	0	0	0	0.0%	2
8543 00 <sup>-</sup>	70 Executed Warrant - Others	6	0	6	0	0	0	0.0%	9
8543 00	80 Executed Warrant - Apprehension and Suspension of Statutory Release	2	0	2	0	0	0	0.0%	2
8543 00	90 Search Warrant Executed - Residence	8	0	8	0	0	0	0.0%	8
8571 00	30 Registry - Vulnerable Person	20	0	20	0	0	0	0.0%	20
8575 01	00 DRUG related occurrence	26	0	26	0	1	33	130.8%	0
8883 00	08 DNA - Warrant Executed	3	0	3	0	0	0	0.0%	3
8888	FAMILY DISPUTE	177	0	177	0	3	0	1.7%	174
8892	911 call / 911 hang up	32	0	32	0	0	0	0.0%	26
8892 00	10 911 hang up - Pocket Dial	2	0	2	0	0	0	0.0%	1
8892 00	20 911 call - Dropped Cell	1	0	1	0	0	0	0.0%	1
8894	Traffic Hazard - Vehicle/Debris/Animal/Pedestrian	7	0	7	0	0	0	0.0%	6
8896	Vehicle impoundment (VIP)	3	0	3	0	3	0	100.0%	0
8899	DUPLICATE OCCURRENCE	126	0	126	0	0	0	0.0%	138
8901 00	20 Focused Patrol	19	0	19	0	0	0	0.0%	19
8905 00	10 Compliance Check - OSOR	1	0	1	0	0	0	0.0%	1
8911	Conditional Sentence Order (CSO)	6	0	6	1	5	0	83.3%	0
8965	Protest/Demonstration	1	0	1	0	0	0	0.0%	1
8971 00	10 Bullying (School)	3	0	3	0	0	2	66.7%	0
		827	0	827	1	15	35	6.0%	793

## **Occurrence Stats (All Violations)**

							Cleara		4/12/01
Violati	on group - Violent	Departed	Unfounded	Actual	Not	Dy Charge			omplete
1120	Murder 2nd Degree	Reported	Uniounded 0	Actual	cleared 0	By Charge	Otherwise 0	100.0%	0
1210	Attempted Murder	0	0	0	0	1	0	0.0%	0
1330	Sexual Assault	25	0	25	10	11	8	76.0%	0
1345	Sexual Interference	5	0	5	5	0		0.0%	0
1350	Invitation to Sexual Touching	2	0	2	0	2		100.0%	0
1370	Luring a child via a computer	4	0	4	2	2	0	50.0%	0
1385	Voyeurism	0	0	0	0	1	0	0.0%	0
1390	Non-Consensual Distribution of Intimate Images	1	0	1	1	0	0	0.0%	0
1410	Aggravated Assault - Level 3	3	0	3	0	4	0	133.3%	0
1420	Assault With Weapon or Causing Bodily Harm - Level 2	49	0	49	6	40	5	91.8%	0
1430	Assault - Level 1	113	0	113	28	70	19	78.8%	0
1450	Discharge Firearm with Intent	1	0	1	0	1	0	100.0%	0
1457	Pointing a Firearm	5	0	5	0	6	0	120.0%	0
1460	Assault Peace Officer	5	0	5	0	5	0	100.0%	0
1480	Other Assaults / Admin Noxious thing	1	0	1	0	1	0	100.0%	0
1516	Forcible confinement	5	0	5	0	5	0	100.0%	0
1610 00	10 Robbery - Threat of Violence	11	0	11	3	8	0	72.7%	0
1610 00	20 Robbery - Pursesnatch With Violence	1	0	1	0	1	0	100.0%	0
1610 00	30 Robbery - Pursesnatch	1	0	1	0	1	0	100.0%	0
1620	Extortion	4	0	4	4	0	0	0.0%	0
1625	Criminal Harassment	40	0	40	6	10	29	97.5%	1
1625 00	10 Criminal Harassment - Offender Unknown	0	0	0	0	0	1	0.0%	0
1626	Indecent/Harassing Communications	8	0	8	0	3	5	100.0%	0
1627 00	10 Utter Threats to Person	62	0	62	19	29	20	79.0%	0
1629	Arson - Disregard for Human Life	1	0	1	0	1	0	100.0%	0
1712	Obtaining sexual services for consideration from person under the age of 18 years	2	0	2	0	2	0	100.0%	0
		350	0	350	84	205	87	83.4%	1

# **Occurrence Stats (All Violations)**

All codes		1			1		From 2024/		24/12/31
Violatior	n group - Provincial Statutes	Reported	Unfounded	Actual	Not cleared		Cleara Otherwise		Complete Solved
7100 0003	Liquor Licence and Control Act, 2019 - Minor	1	0	1	0	1	0	100.0%	0
7100 0004	Liquor Licence and Control Act, 2019 - Having	1	0	1	0	1	0	100.0%	0
7100 0005 Liquor Licence and Control Act, 2019 - Intoxicated		12	0	12	0	14	0	116.7%	0
7100 0006 Liquor Licence and Control Act, 2019 - Motor vehicle/vessel		1	0	1	0	1	0	100.0%	0
7300	Other Provincial Acts	1	0	1	0	0	1	100.0%	0
8558	Environmental Protection Act	1	0	1	0	1	0	100.0%	0
3560	Trespass To Property Act	126	0	126	0	37	6	34.1%	93
8832 0010	Compulsory Automobile Insurance Act - No Insurance	14	0	14	0	14	0	100.0%	0
3832 0020	Compulsory Automobile Insurance Act - Not provide ins. Card	26	0	26	0	16	5	80.8%	0
8832 0030	Compulsory Automobile Insurance Act - Other	17	0	17	0	17	0	100.0%	0
840	Smoke-Free Ontario Act	1	0	1	0	1	0	100.0%	0
8881 0007	Traffic - 3 day Suspension (Drug/Other)	1	0	1	0	1	0	100.0%	0
3900 0010	Traffic Complaint - HTA	348	0	348	0	0	0	0.0%	156
3900 0020	Traffic Complaint - Charged HTA	443	0	443	0	451	0	101.8%	0
3900 0030	Traffic Complaint - Warned HTA	353	0	353	0	52	157	59.2%	197
3900 0050	Traffic Complaint - Other HTA	26	0	26	0	0	0	0.0%	25
3900 0090	HTA Racing, all 172(1) offences excluding speed over	5	0	5	0	5	0	100.0%	0
3900 0130	Traffic Complaint - Possible Impaired	41	0	41	0	0	0	0.0%	23
		1418	0	1418	0	612	169	55.1%	494

						Cleara	nce	
Violation group - Property & Vehicles	Reported	Unfounded	Actual	Not cleared		Otherwise	Co Rate <sup>So</sup>	omplete olved
8502 Landlord / Tenant	40	0	40	0	0	0	0.0%	34
8503 0010 Community Service - Display	12	0	12	0	0	0	0.0%	12
8503 0030 Community Service - Parade	1	0	1	0	0	0	0.0%	1
8503 0040 Community Service - Presentation	63	0	63	0	0	0	0.0%	64
8503 0050 Community Service - Other	50	0	50	0	0	0	0.0%	51
8514 0010 Insecure Condition - Building	10	0	10	0	0	0	0.0%	9
8514 0030 Insecure Condition - Others	1	0	1	0	0	0	0.0%	1

						Cleara	ance	
Violation group - Property & Vehicles	Reported	Unfounded	Actual	Not cleared	By Charge	Otherwise	C <b>Rate</b> S	complete folved
8521 0010 MVC - PERSONAL INJURY (MOTOR VEHICLE COLLISION]	70	0	70	1	31	0	44.3%	45
8521 0020 MVC - PROP. DAM. NON REPORTABLE (MOTOR VEHICLE COLLISION]	102	0	102	0	5	0	4.9%	120
8521 0030 MVC - PROP. DAM. REPORTABLE (MOTOR VEHICLE COLLISION]	417	0	417	0	40	0	9.6%	412
8521 0040 MVC - PROP. DAM. FAILED TO REM (MOTOR VEHICLE COLLISION)	122	0	122	2	2	0	1.6%	14
8521 0050 MVC - PERS. INJ. FAILED TO REMAIN (MOTOR VEHICLE COLLISION)	1	0	1	0	1	0	100.0%	0
8521 0060 MVC - FATAL (MOTOR VEHICLE COLLISION)	1	0	1	1	0	0	0.0%	0
8521 0070 MVC - OTHERS (MOTOR VEHICLE COLLISION)	12	0	12	0	0	0	0.0%	9
8527 0005 Found - License Plate	3	0	3	0	0	0	0.0%	3
8527 0007 Found - Computer, parts & accessories	5	0	5	0	0	0	0.0%	5
8527 0020 Found - Personal Accessories	89	0	89	0	0	0	0.0%	111
8527 0040 Found - Household Property	6	0	6	0	0	0	0.0%	7
8527 0050 Found - Jewellery	5	0	5	0	0	0	0.0%	7
8527 0060 Found - Musical Instruments	1	0	1	0	0	0	0.0%	1
8527 0070 Found - Office Machines & Equipment	1	0	1	0	0	0	0.0%	2
8527 0090 Found - Radio, TV, Sound-Reprod. Equip.	19	0	19	0	0	0	0.0%	20
8527 0100 Found - Sporting Goods, Hobby Equip.	0	0	0	0	0	0	0.0%	1
8527 0110 Found - Machinery & Tools	6	0	6	0	0	0	0.0%	7
8527 0120 Found - Bicycles	21	0	21	0	0	0	0.0%	32
8527 0130 Found - Gun	1	0	1	0	0	0	0.0%	1
8527 0140 Found - Others	75	0	75	0	0	0	0.0%	85
8528 0005 Lost - License Plate	2	0	2	0	0	0	0.0%	0
8528 0020 Lost - Personal Accessories	41	0	41	0	0	0	0.0%	1
8528 0050 Lost - Jewellery	3	0	3	0	0	0	0.0%	0
8528 0070 Lost - Office Machines & Equipment	1	0	1	0	0	0	0.0%	0
8528 0090 Lost - Radio, TV, Sound-Reprod. Equip.	3	0	3	0	0	0	0.0%	0
8528 0140 Lost - Others	14	0	14	0	0	0	0.0%	0
8531 0010 Towed Veh Private Property	15	0	15	0	0	0	0.0%	15
3531 0020 Towed Veh Public Property	4	0	4	0	0	0	0.0%	4
8531 0040 Towed Veh Crime Scene	1	0	1	0	0	0	0.0%	1

## **Occurrence Stats (All Violations)**

							From 2024/2	10/01 10 2	024/12/31
							Cleara	ance	
Violatio	n group - Property & Vehicles	Departed	Infounded	Actual	Not	Dy Charge	Othonwing	Data	Complete Solved
8531 0050	Towed Veh Unsafe For Road	Reported 1	Unfounded 0	Actual	cleared 0	By Charge 0	Otherwise 0	0.0%	
	Towed Veh Other	6	0	6	0	0	0	0.0%	
	Vehicle Recovered - Automobile	2	0	2	0	0	0	0.0%	
	Vehicle Recovered - Trucks	1	0	1	0	0	0	0.0%	
	Vehicle Recovered - Other	1	0	1	0	0	0	0.0%	1
	Abandoned Vehicle - Automobile	2		2	0	0	0	0.0%	
0020					-				
		1231	0	1231	4	79	0	6.4%	1089
Violatio	n aroun Dronorty						Cleara		0
violatio	n group - Property	Reported	Unfounded	Actual	Not cleared	By Charge	Otherwise	Rate	Complete Solved
2110 0020	Arson - Building	3	0	3	0	3	0		0
2120 0020	Break & Enter - Business	38	0	38	31	13	0	34.2%	0
2120 0030	Break & enter - Residence	40	0	40	35	8	0	20.0%	0
2120 0040	Break & Enter - Other	4	0	4	4	0	0	0.0%	0
2121	Break & Enter - Firearms	0	0	0	0	2	0	0.0%	0
2130 0180	Theft Over \$5,000 - Persons	2	0	2	2	0	0	0.0%	0
2130 0190	Theft Over \$5,000 - Trailers	1	0	1	1	0	0	0.0%	0
2135	Theft of Motor Vehicle	3	0	3	0	4	1	166.7%	0
2135 0010	Theft of - Automobile	10	0	10	10	0	0	0.0%	0
2135 0020	Theft of - Trucks	4	0	4	4	0	0	0.0%	0
2135 0030	Theft of - Motorcycles	5	0	5	5	0	0	0.0%	0
2135 0050	Theft of - Snow Vehicles	1	0	1	1	0	0	0.0%	0
2140 0140	Theft Under \$5,000 - Bicycles	21	0	21	20	2	0	9.5%	0
2140 0170	Theft Under \$5,000 - Building	8	0	8	8	1	0	12.5%	0
2140 0180	Theft Under \$5,000 - Persons	132	0	132	112	18	4	16.7%	0
2140 0200	Theft Under \$5,000 - Other Theft	2	0	2	1	1	0	50.0%	0
2140 0235	Theft Under \$5,000 - Gasoline Drive-off	21	0	21	21	0	1	4.8%	0
2140 0250	Theft Under \$5,000 - Truck Load	1	0	1	1	0	0	0.0%	0

# **Occurrence Stats (All Violations)**

All code	25						From 2024/	10/01 to 20	24/12/31
							Cleara	ance	
Violat	ion group - Property	Reported	Unfounded	Actual	Not cleared	By Charge	Otherwise	C Rate <sup>S</sup>	Complete Solved
2143	Theft Under \$5,000 SHOPLIFTING	458	0	458	297	137	28	36.0%	0
2153	Possession of Stolen Goods over \$5,000	5	0	5	0	7	0	140.0%	0
2156	Possession of Stolen Goods under \$5,000	10	0	10	0	15	0	150.0%	0
2160 00	10 Fraud - Steal/Forge/Poss./Use Credit Card	53	0	53	44	13	0	24.5%	0
2160 00	30 Fraud - Forgery & Uttering	6	0	6	5	1	0	16.7%	0
2160 00	60 Fraud - Money/property/security Over \$5,000	20	0	20	15	7	0	35.0%	0
2160 00	70 Fraud - Money/property/security Under \$5,000	48	0	48	42	23	0	47.9%	0
2160 00	75 Fraud - Transportation	1	0	1	0	0	1	100.0%	0
2160 00	90 Fraud - Other	1	0	1	1	0	0	0.0%	0
2165	Identity Theft	2	0	2	2	0	0	0.0%	0
2166	Identity Fraud	6	0	6	6	0	0	0.0%	0
2170	Mischief	137	0	137	101	31	5	26.3%	0
2170 00	02 Mischief Graffiti - Non-Gang Related	8	0	8	8	0	0	0.0%	0
2170 00	40 Mischief - Interfere with lawful use, enjoyment of property	8	0	8	0	7	0	87.5%	0
		1150	0	1150	867	294	41	29.1%	0
		I					Olean		

						nce		
Violation group - Persons and Escorts	Reported	Unfounded	Actual	Not cleared	By Charge	Otherwise	C <b>Rate</b> S	omplete olved
8510 0010 Prisoner Escort, Adult (Local)	154	0	154	0	0	0	0.0%	157
8510 0020 Prisoner Escort, Adult (Out Of Town)	15	0	15	0	1	0	6.7%	18
8510 0030 Prisoner Escort, Youth (Local)	2	0	2	0	0	0	0.0%	2
8510 0040 Prisoner Escort, Youth (Out Of Town)	7	0	7	0	0	0	0.0%	8
8520 0010 Missing Person under 12	1	0	1	0	0	0	0.0%	1
8520 0020 Missing Person 12 & older	3	0	3	0	0	0	0.0%	3
8520 0050 Missing Person Located Under 12	6	0	6	0	0	0	0.0%	6
8520 0060 Missing Person Located 12 & older	74	0	74	0	0	0	0.0%	71
8529 Mental Health Act	87	0	87	1	1	1	2.3%	83
8529 0020 Mental Health Act - No Contact with Police	2	0	2	0	0	0	0.0%	2
8529 0110 Mental Health Act - Attempt Suicide	2	0	2	0	0	0	0.0%	4
	I			I				

## **Occurrence Stats (All Violations)**

All codes						Fr	om 2024/1	0/01 to 20	024/12/31
							Cleara	ance	
Violatic	n group - Persons and Escorts	Reported	Unfounded	Actual	Not cleared	By Charge C	)therwise	Rate <sup>3</sup>	Complete Solved
3529 012	) Mental Health Act - Threat of Suicide	30	0	30	0	0	0	0.0%	32
3529 013	) Mental Health Act - Voluntary Transport	52	0	52	0	0	0	0.0%	55
3529 014	) Mental Health Act - Placed on Form	14	0	14	0	0	0	0.0%	17
3529 015	) Mental Health Act - Apprehension	103	0	103	0	0	0	0.0%	111
3530 001	) Sudden Death - Accidental	2	0	2	0	0	0	0.0%	3
3530 002	) Sudden Death - Suicide	2	0	2	0	0	0	0.0%	4
530 003	) Sudden Death - Natural Causes	33	0	33	0	0	0	0.0%	36
530 004	) Sudden Death - Others	1	0	1	1	0	0	0.0%	0
530 006	) Sudden Death - Apparent Overdose/Overdose	5	0	5	3	0	0	0.0%	5
540 002	) Warrant - Committal	1	0	1	0	0	0	0.0%	1
541	Property Damage	2	0	2	0	0	0	0.0%	1
546	Unwanted Persons	407	0	407	0	0	0	0.0%	290
546 020	) Hate or Bias Motivated Incident - Non Criminal	0	0	0	0	0	0	0.0%	2
547	Neighbour Dispute	112	0	112	1	0	0	0.0%	107
548	Keep the Peace	54	0	54	1	0	0	0.0%	53
846 001	) Elder Abuse - Crime against the person (Senior)	20	0	20	8	9	4	65.0%	0
846 002	) Elder Abuse - Property crime (Senior)	72	0	72	62	15	0	20.8%	0
846 003	) Elder Abuse - Other (Senior)	2	0	2	0	0	0	0.0%	1
878 001	) Youth victim- Under 12 - Crime against the person	2	0	2	1	1	0	50.0%	0
878 002	) Youth victim - Under 12 - Property crime	0	0	0	0	1	0	0.0%	0
879 001	) Youth victim - 12 - 17 - Crime against the person	38	0	38	10	9	22	81.6%	0
879 002	) Youth victim - 12 - 17 - Property crime	2	0	2	2	0	0	0.0%	0
		1307	0	1307	90	37	27	4.9%	1073
							Cleara	ance	
Violatio	n group - Other	Reported	Unfounded	Actual	Not cleared	By Charge C	Otherwise	Rate <sup>S</sup>	Complete Solved
370	Possess Firearm while prohibited	5	0	5	0	5	0	100.0%	0
375 001	) Offensive Weapons - Possession of Weapons	11	0	11	0	12	0	109.1%	0
375 002	) Offensive Weapons - Carry concealed	2	0	2	0	2	0	100.0%	0

## **Occurrence Stats (All Violations)**

All code	5						From 2024/	10/01 10 202	4/12/31
							Cleara		
Violati	ion group - Other	Reported	Unfounded	Actual	Not cleared	By Charge	Otherwise	Co Rate <sup>So</sup>	omplete olved
3375 004	40 Offensive Weapons - Prohibited	0	0	0	0	1	0	0.0%	0
3375 00	50 Offensive Weapons - Restricted	1	0	1	0	1	0	100.0%	0
3410 00	10 Bail Violations - Fail To Comply	66	0	66	0	65	2	101.5%	0
3410 002	20 Bail Violations - Fail To Appear	7	0	7	0	7	0	100.0%	0
3410 004	40 Bail Violations - Appearance Notice	9	0	9	0	9	0	100.0%	0
3410 00 <sup>-</sup>	70 Breach of Recognizance (811)	6	0	6	0	8	0	133.3%	0
3420 00	30 Uttering Counterfeit Money	1	0	1	1	0	0	0.0%	0
3430	Disturb the Peace	198	0	198	195	2	1	1.5%	0
3450 00	10 Indecent acts - Other	1	0	1	1	0	0	0.0%	0
3450 00	20 Indecent acts - exposure to person under 16	0	0	0	0	0	1	0.0%	0
3450 00	30 Nudity - public/private property	1	0	1	0	1	0	100.0%	0
3455 00	30 Child Pornography - Possess child pornography	5	0	5	5	0	0	0.0%	0
3455 00	90 Child Pornography - Other	1	0	1	1	0	0	0.0%	0
3456	Child Pornography - Making or distributing	1	0	1	1	0	0	0.0%	0
3470	Obstruct Public Peace Officer	10	0	10	0	11	0	110.0%	0
3490	Trespass at Night	1	0	1	0	1	0	100.0%	0
3510	Fail to Attend Court	43	0	43	0	43	0	100.0%	0
3520	Breach of Probation	152	0	152	2	155	1	102.6%	0
3520 00	10 Breach of Probation - In relation to children	1	0	1	0	1	0	100.0%	0
3720	Offensive Weapons - Careless use of firearms	1	0	1	0	2	0	200.0%	0
3730 00	20 Disobey court order/Misconduct executing process	4	0	4	0	4	0	100.0%	0
3730 01	80 Public Mischief - mislead peace officer	1	0	1	0	1	0	100.0%	0
3780	Other Criminal Code * Sec. 337 - Sec. 352	1	0	1	0	1	0	100.0%	0
3814	Causing unnecessary suffering to Animals	1	0	1	0	1	1	200.0%	0
3890	Other Criminal Code * Sec.462 - Sec.753	1	0	1	0	1	0	100.0%	0
		531	0	531	206	334	6	64.0%	0

## **Occurrence Stats (All Violations)**

All codes						From 2024/1	10/01 to 20	024/12/31
						Cleara	ance	
Violation group - Municipal Licenses	Reported	Unfounded	Actual	Not	By Charge	Otherwise	Rate	Complete Solved
8523 0010 Noise Complaint - Vehicle	5		5	0	0 Dy Onlarge	0	0.0%	5
8523 0015 Noise Complaint - Residence	93	0	93	0	0	0	0.0%	73
8523 0016 Noise Complaint - Business	3	0	3	0	0	0	0.0%	4
8523 0020 Noise Complaint - Animal	9		9	0	0	0	0.0%	8
8523 0030 Noise Complaint - Others	81	0	81	0	0	0	0.0%	26
	191	0	191	0		0	0.0%	116
	101	0	101	١	0			110
Violation group - Miscellaneous				Net		Cleara		Complete
	Reported	Unfounded	Actual	Not cleared	By Charge	Otherwise	Rate	Solved
8500 0006 Animal - Left in Vehicle	1	0	1	0	0	0	0.0%	0
8500 0010 Animal Rabid	1	0	1	0	0	0	0.0%	1
8500 0020 Animal Bite	2	0	2	0	0	0	0.0%	2
8500 0030 Animal Stray	2	0	2	0	0	0	0.0%	2
8500 0040 Animal Injured	2	0	2	0	0	0	0.0%	1
8500 0050 Animal - Other	13	0	13	0	0	0	0.0%	11
8506 Domestic Disturbance	310	0	310	7	73	18	29.4%	282
8507 Suspicious Person	643	0	643	0	0	0	0.0%	260
8507 0050 Suspected Human Trafficking	1	0	1	0	0	0	0.0%	0
8508 0040 Drive/care and control vehicle/boat - cannabis available/open baggage	3	0	3	0	3	0	100.0%	0
8509 0010 Phone - Nuisance - No Charges Laid	7	0	7	0	0	0	0.0%	11
8509 0030 Phone - Threatening - No Charges Laid	1	0	1	0	0	0	0.0%	1
8526 0010 Police Information #1	353	0	353	0	0	0	0.0%	404
8550 0010 Other #1	550	0	550	0	0	0	0.0%	644
8550 0020 Other #2	296	0	296	0	0	0	0.0%	270
8550 0030 Other #3	26	0	26	0	0	0	0.0%	27
8550 0040 Other #4	21	0	21	0	0	0	0.0%	27
8552 Bomb Threat	0	0	0	0	0	0	0.0%	1
8851 Road Rage	3	0	3	0	0	0	0.0%	2
8860 0010 Assist Other Police Agency	113	0	113	0	1	0	0.9%	112

## **Occurrence Stats (All Violations)**

									24/12/31
	· •••						Cleara		
violati	ion group - Miscellaneous	Reported	Unfounded	Actual	Not cleared	By Charge	Otherwise	( Rate <sup>S</sup>	Complete Solved
8860 00	)20 Assist Ambulance	77	0	77	0	0 Dy Onlarge	0	0.0%	81
8860 00	)25 Assist Children's Aid Society	2	0	2	0	0	0	0.0%	2
8860 00	)30 Assist Fire Department	22	0	22	0	0	0	0.0%	22
	)50 Assist Govt. Agency - Provincial	1	0	1	0	0	0	0.0%	2
8860 00	)70 Assist Govt. Agency - Municipal	1	0	1	0	0	0	0.0%	0
8860 00	)80 Assist Public	425	0	425	0	0	0	0.0%	491
8863 00	040 Person Well-Being Check	272	0	272	0	0	0	0.0%	259
8870	R.I.D.E. (RIDE)	10	0	10	0	2	0	20.0%	6
8873 00	040 Traffic Control - Other	5	0	5	0	0	0	0.0%	5
		3163	0	3163	7	79	18	3.1%	2926
		1					Cleara	ance	
Violati	plation group - Fed/Prov Statutes & Bylaws				Not		ologie	(	Complete
	- · · · · · · · · · · · · · · · · · · ·		Unfounded		cleared	By Charge		Rate S	
	010 Noise By-Law	8	0	8	0	1	2	37.5%	5
8562 00	070 Other Municipal By-Laws	21	0	21	0	5	15	95.2%	0
		29	0	29	0	6	17	79.3%	5
							Cleara	ance	
Violat	ion group - Drugs	Demented	l lufe un de d		Not	By Charge	Othomuico	( Rate S	Complete
					cleareu	BV Unarne			Joiveu
4120	Possession - Cocaine			Actual 4					0
	Possession - Cocaine Possession - Other Controlled Drugs and Substances Act	4	0	4	0	2	2	100.0%	0
4130	Possession - Other Controlled Drugs and Substances Act	4 23	0 0	4 23	0 0	2	2 31	100.0% 134.8%	0
4120 4130 4150 4170	Possession - Other Controlled Drugs and Substances Act Possession - Methamphetamine (Crystal Meth)	4 23 2	0 0 0	4 23 2	0 0 0	2 0 2	2 31 0	100.0% 134.8% 100.0%	0 0
4130 4150 4170	Possession - Other Controlled Drugs and Substances Act Possession - Methamphetamine (Crystal Meth) Possession-Opioid (other than heroin)	4 23 2 1	0 0 0 0	4 23 2 1	0 0 0 0	2 0 2 1	2 31 0 0	100.0% 134.8% 100.0% 100.0%	0 0 0
4130 4150 4170 4210	Possession - Other Controlled Drugs and Substances Act Possession - Methamphetamine (Crystal Meth)	4 23 2	0 0 0	4 23 2 1 2	0 0 0	2 0 2	2 31 0	100.0% 134.8% 100.0%	0 0
4130 4150 4170 4210 4220	Possession - Other Controlled Drugs and Substances Act Possession - Methamphetamine (Crystal Meth) Possession-Opioid (other than heroin) Trafficking - Heroin	4 23 2 1 2	0 0 0 0	4 23 2 1	0 0 0 0	2 0 2 1 2	2 31 0 0	100.0% 134.8% 100.0% 100.0% 100.0%	0 0 0 0
4130 4150 4170 4210 4220 4230	Possession - Other Controlled Drugs and Substances Act Possession - Methamphetamine (Crystal Meth) Possession-Opioid (other than heroin) Trafficking - Heroin Trafficking - Cocaine	4 23 2 1 2 5	0 0 0 0 0 0	4 23 2 1 2 5	0 0 0 0 0	2 0 2 1 2 6	2 31 0 0 0 0	100.0% 134.8% 100.0% 100.0% 100.0% 120.0%	0 0 0 0
4130 4150 4170	Possession - Other Controlled Drugs and Substances Act Possession - Methamphetamine (Crystal Meth) Possession-Opioid (other than heroin) Trafficking - Heroin Trafficking - Cocaine Trafficking - Other Controlled Drugs and Substances Act	4 23 2 1 2 5 7	0 0 0 0 0 0	4 23 2 1 2 5 7	0 0 0 0 0 0 0	2 0 2 1 2 6 8 5	2 31 0 0 0 0 0 0	100.0% 134.8% 100.0% 100.0% 100.0% 120.0% 114.3% 100.0%	0 0 0 0 0

## **Occurrence Stats (All Violations)**

							Cleara	ance	
Violatio	on group - Driving Offences				Not				Complete
		Reported	Unfounded	Actual	cleared	By Charge	Otherwise	Rate <sup>S</sup>	olved
9130 002	0 Dangerous Operation - Motor Vehicle	1	0	1	0	1	0	100.0%	0
9133	DANGEROUS OPERATION - EVADE POLICE (PURSUIT)	3	0	3	3	1	0	33.3%	0
9230 002	0 Impaired Operation (Alcohol) - Motor Vehicle	13	0	13	0	13	0	100.0%	0
9237	Operation while impaired (unspecified)	14	0	14	0	14	0	100.0%	0
9267	Failure or refusal to comply with demand (unspecified)	1	0	1	0	1	0	100.0%	0
9313	Fail to Stop or Remain - C.C.	0	0	0	0	1	0	0.0%	0
9313 004	0 Fail to Stop or Remain C.C Vehicle / Vessel / Aircraft	1	0	1	0	1	0	100.0%	0
9320	Drive While Prohibited (Crim. Code)	4	0	4	0	4	0	100.0%	0
		37	0	37	3	36	0	97.3%	0
		1					-		

						Cleara	nce	
Violation group - Alarms, Accidents & Deaths	Reported	Unfounded	Actual	Not cleared	By Charge	Otherwise	C <b>Rate</b> S	omplete olved
8501 0030 False Alarm - Accidental Trip	43	0	43	0	0	0	0.0%	43
8501 0040 False Alarm - Malfunction	34	0	34	0	0	0	0.0%	11
8501 0080 False Alarm - Cancelled	12	0	12	0	0	0	0.0%	13
8513 0010 Fire - Building	2	0	2	0	0	0	0.0%	2
8513 0020 Fire - Vehicle	1	0	1	0	0	0	0.0%	1
8513 0030 Fire - Other	4	0	4	0	0	0	0.0%	3
	96	0	96	0	0	0	0.0%	73

					Clearance				
				Not	Completi			omplete	
Totals	Reported	Unfounded	Actual	cleared	By Charge	e Otherwise Rate Solve		Dived	
	10380	0	10380	1262	1724	433	20.8%	6570	

Local codes

## **Occurrence Stats (All Violations)**

							Cleara	ance	
Violati	on group - Unknown	Poportod	Unfounded	Actual	Not	By Charge	Otherwise	( Rate <sup>S</sup>	Complete Solved
8532	Suspicious vehicle	26	01110u11ded	Actual 26	0	by Charge	0	0.0%	10
	30 Firearms - Property Disposal/Destruction	4	0	4	0	0	0	0.0%	4
8534	Criminal Record Check - Master Code	0	0	0	0	0	0	0.0%	1
8535	Trouble with Youth	29	0	29	0	0	0	0.0%	27
8538	Safe Streets Act	1	0	1	0	1	0	100.0%	0
8543 000	05 Executed Warrant - Bench	30	0	30	0	0	0	0.0%	55
8543 00 <sup>-</sup>	10 Executed Warrant - Committal	0	0	0	0	0	0	0.0%	2
8543 00	50 Executed Warrant - Witness	1	0	1	0	0	0	0.0%	2
8543 006	60 Executed Warrant - In First Instance (Person)	34	0	34	0	1	0	2.9%	52
8543 007	70 Executed Warrant - Others	2	0	2	0	0	0	0.0%	5
8543 008	30 Executed Warrant - Apprehension and Suspension of Statutory Release	1	0	1	0	0	0	0.0%	1
8543 009	30 Search Warrant Executed - Residence	3	0	3	0	0	0	0.0%	4
8571 003	30 Registry - Vulnerable Person	4	0	4	0	0	0	0.0%	4
8575 010	00 DRUG related occurrence	10	0	10	0	1	15	160.0%	0
8883 000	08 DNA - Warrant Executed	1	0	1	0	0	0	0.0%	1
8888	FAMILY DISPUTE	68	0	68	0	1	0	1.5%	64
8892	911 call / 911 hang up	8	0	8	0	0	0	0.0%	8
8892 00 <sup>-</sup>	10 911 hang up - Pocket Dial	1	0	1	0	0	0	0.0%	1
8892 002	20 911 call - Dropped Cell	1	0	1	0	0	0	0.0%	1
8894	Traffic Hazard - Vehicle/Debris/Animal/Pedestrian	1	0	1	0	0	0	0.0%	1
8896	Vehicle impoundment (VIP)	2	0	2	0	2	0	100.0%	0
8899	DUPLICATE OCCURRENCE	48	0	48	0	2	0	4.2%	55
3901 002	20 Focused Patrol	1	0	1	0	0	0	0.0%	1
8911	Conditional Sentence Order (CSO)	4	0	4	0	4	0	100.0%	0
8965	Protest/Demonstration	0	0	0	0	0	0	0.0%	1
8971 00 <sup>7</sup>	10 Bullying (School)	1	0	1	0	0	1	100.0%	0
		281	0	281	0	12	16	10.0%	300

#### OPTIC All UCR Violation Report From 2024/11/01 to 2024/11/30

							Cleara	ance	
Violatio	on group - Provincial Statutes	Reported	Unfounded	Actual	Not cleared	By Charge	Otherwise	Rate <sup>S</sup>	Complete Solved
8558	Environmental Protection Act	1	0	1	0	1	0	100.0%	0
8560	Trespass To Property Act	56	0	56	0	17	2	33.9%	39
8832 001	0 Compulsory Automobile Insurance Act - No Insurance	2	0	2	0	2	0	100.0%	0
8832 002	0 Compulsory Automobile Insurance Act - Not provide ins. Card	10	0	10	0	8	1	90.0%	0
8832 003	0 Compulsory Automobile Insurance Act - Other	12	0	12	0	11	0	91.7%	0
8900 001	0 Traffic Complaint - HTA	111	0	111	0	0	0	0.0%	59
8900 002	0 Traffic Complaint - Charged HTA	161	0	161	0	163	0	101.2%	0
8900 003	0 Traffic Complaint - Warned HTA	118	0	118	1	26	62	74.6%	80
8900 005	0 Traffic Complaint - Other HTA	6	0	6	0	0	0	0.0%	1
8900 009	0 HTA Racing, all 172(1) offences excluding speed over	2	0	2	0	2	0	100.0%	0
8900 013	0 Traffic Complaint - Possible Impaired	2	0	2	0	0	0	0.0%	2
		481	0	481	1	230	65	61.3%	181
		1			1		Clear		

							Cleara	nce	
Violatio	on group - Property & Vehicles				Not				omplete
		Reported	Unfounded	Actual	cleared	By Charge	Otherwise	Rate <sup>S</sup>	olvea
8502	Landlord / Tenant	7	0	7	0	0	0	0.0%	4
8503 001	0 Community Service - Display	10	0	10	0	0	0	0.0%	10
8503 004	0 Community Service - Presentation	24	0	24	0	0	0	0.0%	24
8503 005	0 Community Service - Other	12	0	12	0	0	0	0.0%	9
8514 001	0 Insecure Condition - Building	5	0	5	0	0	0	0.0%	5
8521	MVC (MOTOR VEHICLE COLLISION) - Master Code	0	0	0	0	1	0	0.0%	0
8521 001	0 MVC - PERSONAL INJURY (MOTOR VEHICLE COLLISION]	25	0	25	0	12	0	48.0%	20
8521 002	0 MVC - PROP. DAM. NON REPORTABLE (MOTOR VEHICLE COLLISION]	36	0	36	0	2	0	5.6%	39
8521 003	0 MVC - PROP. DAM. REPORTABLE (MOTOR VEHICLE COLLISION]	136	0	136	1	15	0	11.0%	166
8521 004	0 MVC - PROP. DAM. FAILED TO REM (MOTOR VEHICLE COLLISION)	26	0	26	3	0	0	0.0%	2
8521 007	0 MVC - OTHERS (MOTOR VEHICLE COLLISION)	5	0	5	1	0	0	0.0%	4
8527 000	5 Found - License Plate	1	0	1	0	0	0	0.0%	1
8527 000	7 Found - Computer, parts & accessories	1	0	1	0	0	0	0.0%	2
8527 002	0 Found - Personal Accessories	28	0	28	0	0	0	0.0%	45
		I							

Local codes

Local codes

### **Occurrence Stats (All Violations)**

#### OPTIC All UCR Violation Report From 2024/11/01 to 2024/11/30

						110111 2024/1	1/01 10 202	-4/11/30
						Cleara	nce	
Violation group - Property & Vehicles	Bonortod	Unfounded	Actual	Not	By Charge	Othonwiso	Co Rate <sup>So</sup>	omplete olved
8527 0040 Found - Household Property	2		Actual 2	Cleared 0	by Charge	0	0.0%	3
8527 0050 Found - Jewellery	0	0	0	0	0	0	0.0%	1
8527 0060 Found - Musical Instruments	0	0	0	0	0	0	0.0%	1
8527 0070 Found - Office Machines & Equipment	1	0	1	0	0	0	0.0%	1
8527 0090 Found - Radio, TV, Sound-Reprod. Equip.	3	0	3	0	0	0	0.0%	5
8527 0110 Found - Machinery & Tools	3	0	3	0	0	0	0.0%	3
8527 0120 Found - Bicycles	5	0	5	0	0	0	0.0%	7
8527 0140 Found - Others	28	0	28	0	0	0	0.0%	29
8528 0005 Lost - License Plate	1	0	1	0	0	0	0.0%	0
8528 0020 Lost - Personal Accessories	12	0	12	0	0	0	0.0%	0
8528 0090 Lost - Radio, TV, Sound-Reprod. Equip.	2	0	2	0	0	0	0.0%	0
8528 0140 Lost - Others	2	0	2	0	0	0	0.0%	0
8531 0010 Towed Veh Private Property	5	0	5	0	0	0	0.0%	6
8531 0050 Towed Veh Unsafe For Road	1	0	1	0	0	0	0.0%	1
8531 0070 Towed Veh Other	2	0	2	0	0	0	0.0%	1
8545 0100 Vehicle Recovered - Other	1	0	1	0	0	0	0.0%	1
8549 0020 Abandoned Vehicle - Automobile	1	0	1	0	0	0	0.0%	1
	385	0	385	5	30	0	7.8%	391
						Cleara	nce	
Violation group - Persons and Escorts	Reported	Unfounded	Actual	Not cleared	By Charge	Otherwise	Co Rate <sup>So</sup>	omplete olved
8510 0010 Prisoner Escort, Adult (Local)	67	0	67	0	0	0	0.0%	62
8510 0020 Prisoner Escort, Adult (Out Of Town)	3	0	3	0	0	0	0.0%	3
8510 0030 Prisoner Escort, Youth (Local)	1	0	1	0	0	0	0.0%	1
				-				

8510 0040 Prisoner Escort, Youth (Out Of Town)

8520 0050 Missing Person Located Under 12

8520 0060 Missing Person Located 12 & older

8520 0010 Missing Person under 12

8520 0020 Missing Person 12 & older

0.0%

0.0%

0.0%

0.0%

0.0%

Local codes

## **Occurrence Stats (All Violations)**

Local co	ues						FI0III 2024/1	1/01 to 20	24/11/30
	<b>-</b> . <b>-</b> .						Cleara		
Violatio	on group - Persons and Escorts	Reported	Unfounded	Actual	Not cleared	By Charge	Otherwise	C Rate <sup>S</sup>	Complete Solved
8529	Mental Health Act	36	0	36	0		2	8.3%	31
3529 002	20 Mental Health Act - No Contact with Police	0	0	0	0	0	0	0.0%	1
3529 012	20 Mental Health Act - Threat of Suicide	4	0	4	0	0	0	0.0%	4
3529 013	30 Mental Health Act - Voluntary Transport	25	0	25	0	0	1	4.0%	27
3529 014	10 Mental Health Act - Placed on Form	1	0	1	0	0	0	0.0%	5
3529 015	50 Mental Health Act - Apprehension	36	0	36	0	0	1	2.8%	40
3530 001	10 Sudden Death - Accidental	0	0	0	0	0	0	0.0%	1
3530 002	20 Sudden Death - Suicide	1	0	1	0	0	0	0.0%	1
3530 003	30 Sudden Death - Natural Causes	9	0	9	1	0	0	0.0%	11
3530 004	10 Sudden Death - Others	1	0	1	1	0	0	0.0%	0
3530 006	30 Sudden Death - Apparent Overdose/Overdose	2	0	2	1	0	0	0.0%	0
3541	Property Damage	1	0	1	0	0	0	0.0%	0
3546	Unwanted Persons	128	0	128	0	0	0	0.0%	99
546 020	00 Hate or Bias Motivated Incident - Non Criminal	0	0	0	0	0	0	0.0%	1
547	Neighbour Dispute	32	0	32	0	0	0	0.0%	24
548	Keep the Peace	21	0	21	1	0	0	0.0%	23
846 001	10 Elder Abuse - Crime against the person (Senior)	3	0	3	2	1	1	66.7%	0
846 002	20 Elder Abuse - Property crime (Senior)	27	0	27	19	11	0	40.7%	0
8846 003	30 Elder Abuse - Other (Senior)	1	0	1	0	0	0	0.0%	1
878 001	10 Youth victim- Under 12 - Crime against the person	1	0	1	0	0	0	0.0%	0
879 001	10 Youth victim - 12 - 17 - Crime against the person	16	0	16	4	5	10	93.8%	0
3879 002	20 Youth victim - 12 - 17 - Property crime	1	0	1	1	0	0	0.0%	0
		450	0	450	30	18	15	7.3%	367
							Cleara	ince	
Violati	on group - Municipal Licenses	Demonto d	Lin farmala d	A . t I	Not	D. Olympic	Othemsies	C Rate <sup>S</sup>	Complete
3523 001	10 Noise Complaint - Vehicle	Reported 2	Unfounded 0	Actual 2	cleared 0	By Charge 1	Otherwise 0	Rate 3	2
	15 Noise Complaint - Residence	20	0	20	0	0	0	0.0%	20
	16 Noise Complaint - Business	20	0	20	0	0	0	0.0%	3
JJZJ 001	IV Received and Provided	2	0	Z	0	0	U	0.070	5

Local codes	ono,					From 2024/1	1/01 to 20	24/11/30
						Cleara	ance	
Violation group - Municipal Licenses			Not				omplete	
	Reported	Unfounded	Actual	cleared	By Charge	Otherwise	Rate <sup>S</sup>	olved
8523 0020 Noise Complaint - Animal	2	0	2	0	0	0	0.0%	5
8523 0030 Noise Complaint - Others	28	0	28	0	0	0	0.0%	10
	54	0	54	0	1	0	1.9%	40
	I			1				

						Clear		
Violation group - Miscellaneous	Reported	Unfounded	Actual	Not cleared		Otherwise	Rate	Complete Solved
8500 0020 Animal Bite	1	0	1	0	0	0	0.0%	1
8500 0030 Animal Stray	1	0	1	0	0	0	0.0%	1
8500 0040 Animal Injured	1	0	1	0	0	0	0.0%	1
8500 0050 Animal - Other	2	0	2	0	0	0	0.0%	2
8506 Domestic Disturbance	112	0	112	3	27	5	28.6%	87
8507 Suspicious Person	191	0	191	0	0	0	0.0%	81
8508 0040 Drive/care and control vehicle/boat - cannabis available/open baggage	1	0	1	0	1	0	100.0%	0
8509 0010 Phone - Nuisance - No Charges Laid	2	0	2	0	0	0	0.0%	3
8509 0030 Phone - Threatening - No Charges Laid	0	0	0	0	0	0	0.0%	1
8526 0010 Police Information #1	117	0	117	4	0	0	0.0%	146
8550 0010 Other #1	159	0	159	0	0	1	0.6%	259
8550 0020 Other #2	125	0	125	0	0	0	0.0%	120
8550 0030 Other #3	8	0	8	0	0	0	0.0%	10
8550 0040 Other #4	12	0	12	0	0	0	0.0%	15
8552 Bomb Threat	0	0	0	0	0	0	0.0%	1
8851 Road Rage	1	0	1	0	0	0	0.0%	1
8857 Court Orders	1	0	1	0	0	0	0.0%	1
8860 0010 Assist Other Police Agency	40	0	40	0	1	0	2.5%	42
8860 0020 Assist Ambulance	32	0	32	0	0	0	0.0%	33
8860 0030 Assist Fire Department	2	0	2	0	0	0	0.0%	3
8860 0050 Assist Govt. Agency - Provincial	0	0	0	0	0	0	0.0%	1
8860 0080 Assist Public	138	0	138	2	0	0	0.0%	165
8863 0040 Person Well-Being Check	103	0	103	0	0	0	0.0%	105

Local codes	Occurrence Stats (All violations)					From 2024/	11/01 to 20	•
Violation group - Miscellaneous				Not		Clear	(	Complete
	Reporte	d Unfounded	Actual	cleared	By Charge	Otherwise	Rate S	Solved
8873 0040 Traffic Control - Other		4 0	4	0	0	0	0.0%	4
	105	3 0	1053	9	29	6	3.3%	1083
						Clear		
Violation group - Fed/Prov Statutes & Bylaws	Poporto	d Unfounded	Actual	Not	By Chargo	Otherwise	ر Rate <sup>S</sup>	Complete Solved
8562 0010 Noise By-Law					0 By Charge	0	0.0%	2
8562 0070 Other Municipal By-Laws		I 0	1	0	1	4	500.0%	1
		2 0	2	0	1	4	250.0%	3
						Clear	ance	
Violation group - Alarms, Accidents & Deaths	Reporte	d Unfounded	Actual	Not cleared	By Charge	Otherwise	( Rate <sup>S</sup>	Complete Solved
8501 0030 False Alarm - Accidental Trip	1	3 0	13	0	0	0	0.0%	13
8501 0040 False Alarm - Malfunction	1	I 0	11	0	0	0	0.0%	7
8501 0080 False Alarm - Cancelled		6 0	6	0	0	0	0.0%	6
8513 0010 Fire - Building		I 0	1	0	0	0	0.0%	1
8513 0030 Fire - Other		I 0	1	0	0	0	0.0%	2
	3	2 0	32	0	0	0	0.0%	29
						Clear		
Totals	Reporte	d Unfounded	Actual	Not cleared	By Charge	Otherwise	( Rate <sup>S</sup>	Complete Solved
	273	3 0	2738	45	321	106	15.6%	2394

lation group. Unknown						Clear	ance	
Violation group - Unknown				Not		04		Complete
		Unfounded			, ,		Rate S	
8532 Suspicious vehicle	20	0	20	0	0	0	0.0%	16
8533 0030 Firearms - Property Disposal/Destruction	1	0	1	0	0	0	0.0%	1
8534 Criminal Record Check - Master Code	0	0	0	0	0	0	0.0%	1
8535 Trouble with Youth	21	0	21	0	0	0	0.0%	18
8543 0005 Executed Warrant - Bench	26	0	26	0	0	0	0.0%	29
8543 0010 Executed Warrant - Committal	2	0	2	0	0	0	0.0%	1
8543 0060 Executed Warrant - In First Instance (Person)	41	0	41	0	0	0	0.0%	45
8543 0070 Executed Warrant - Others	2	0	2	0	0	0	0.0%	2
8543 0090 Search Warrant Executed - Residence	1	0	1	0	0	0	0.0%	1
8571 0030 Registry - Vulnerable Person	4	0	4	0	0	0	0.0%	4
8575 0100 DRUG related occurrence	6	0	6	0	0	7	116.7%	0
8883 0008 DNA - Warrant Executed	2	0	2	0	0	0	0.0%	2
8888 FAMILY DISPUTE	63	0	63	0	2	0	3.2%	60
8892 911 call / 911 hang up	11	0	11	0	0	0	0.0%	10
8894 Traffic Hazard - Vehicle/Debris/Animal/Pedestrian	3	0	3	0	0	0	0.0%	3
8896 Vehicle impoundment (VIP)	1	0	1	0	1	0	100.0%	0
8899 DUPLICATE OCCURRENCE	35	0	35	0	0	0	0.0%	35
8901 0020 Focused Patrol	11	0	11	0	0	0	0.0%	12
8971 0010 Bullying (School)	2	0	2	0	0	1	50.0%	0
	252	0	252	0	3	8	4.4%	240
				ĺ		Clear	ance	

						Cleara	ance	
Violation group - Provincial Statutes				Not			(	Complete
	Reported	Unfounded	Actual	cleared	By Charge	Otherwise	Rate S	Solved
8560 Trespass To Property Act	37	0	37	0	11	0	29.7%	34
8832 0010 Compulsory Automobile Insurance Act - No Insurance	3	0	3	0	3	0	100.0%	0
8832 0020 Compulsory Automobile Insurance Act - Not provide ins. Card	13	0	13	0	5	4	69.2%	0
8832 0030 Compulsory Automobile Insurance Act - Other	4	0	4	0	5	0	125.0%	0
8900 0010 Traffic Complaint - HTA	104	0	104	0	0	0	0.0%	59
8900 0020 Traffic Complaint - Charged HTA	138	0	138	0	143	0	103.6%	0
	1			1				

Local codes

## **Occurrence Stats (All Violations)**

Local codes						From 2024/1	12/01 to 20	24/12/31
						Cleara	ance	
Violation group - Provincial Statutes	Reported	Unfounded	Actual	Not cleared	By Charge	Otherwise	C Rate <sup>S</sup>	Complete Solved
8900 0030 Traffic Complaint - Warned HTA	114	0	114	0	19	20	34.2%	91
8900 0050 Traffic Complaint - Other HTA	12	0	12	0	0	0	0.0%	11
8900 0090 HTA Racing, all 172(1) offences excluding speed over	2	0	2	0	2	0	100.0%	0
8900 0130 Traffic Complaint - Possible Impaired	18	0	18	0	0	0	0.0%	9
	445	0	445	0	188	24	47.6%	204
Violation group Broporty & Vahiolog						Cleara		0
Violation group - Property & Vehicles	Reported	Unfounded	Actual	Not cleared	By Charge	Otherwise	Rate S	Complete Solved
8502 Landlord / Tenant	16	0	16	0	0	0	0.0%	13
8503 0010 Community Service - Display	1	0	1	0	0	0	0.0%	1
8503 0030 Community Service - Parade	1	0	1	0	0	0	0.0%	1
8503 0040 Community Service - Presentation	18	0	18	0	0	0	0.0%	18
8503 0050 Community Service - Other	9	0	9	0	0	0	0.0%	10
8514 0010 Insecure Condition - Building	4	0	4	0	0	0	0.0%	3
8514 0030 Insecure Condition - Others	1	0	1	0	0	0	0.0%	1
8521 0010 MVC - PERSONAL INJURY (MOTOR VEHICLE COLLISION]	14	0	14	1	4	0	28.6%	9
8521 0020 MVC - PROP. DAM. NON REPORTABLE (MOTOR VEHICLE COLLISION]	37	0	37	0	1	0	2.7%	38
8521 0030 MVC - PROP. DAM. REPORTABLE (MOTOR VEHICLE COLLISION]	156	0	156	0	8	0	5.1%	142
8521 0040 MVC - PROP. DAM. FAILED TO REM (MOTOR VEHICLE COLLISION)	52	0	52	1	1	0	1.9%	10
8521 0050 MVC - PERS. INJ. FAILED TO REMAIN (MOTOR VEHICLE COLLISION)	1	0	1	0	0	0	0.0%	0
8521 0070 MVC - OTHERS (MOTOR VEHICLE COLLISION)	3	0	3	0	0	0	0.0%	1
8527 0007 Found - Computer, parts & accessories	2	0	2	0	0	0	0.0%	1
8527 0020 Found - Personal Accessories	17	0	17	0	0	0	0.0%	15
8527 0040 Found - Household Property	2	0	2	0	0	0	0.0%	2
8527 0050 Found - Jewellery	3	0	3	0	0	0	0.0%	3
8527 0090 Found - Radio, TV, Sound-Reprod. Equip.	7	0	7	0	0	0	0.0%	6
8527 0110 Found - Machinery & Tools	1	0	1	0	0	0	0.0%	2
8527 0120 Found - Bicycles	3	0	3	0	0	0	0.0%	3
8527 0140 Found - Others	23	0	23	0	0	0	0.0%	30

Local codes

## **Occurrence Stats (All Violations)**

						Cleara	nce	
Violation group - Property & Vehicles				Not				omplete
	Reported	Unfounded	Actual	cleared	By Charge	Otherwise	Rate S	olved
8528 0005 Lost - License Plate	1	0	1	0	0	0	0.0%	0
8528 0020 Lost - Personal Accessories	15	0	15	0	0	0	0.0%	0
8528 0070 Lost - Office Machines & Equipment	1	0	1	0	0	0	0.0%	0
8528 0140 Lost - Others	6	0	6	0	0	0	0.0%	0
8531 0010 Towed Veh Private Property	5	0	5	0	0	0	0.0%	5
8531 0020 Towed Veh Public Property	3	0	3	0	0	0	0.0%	3
8531 0070 Towed Veh Other	1	0	1	0	0	0	0.0%	2
	403	0	403	2	14	0	3.5%	319

						Clearar	nce	
Violation group - Persons and Escorts				Not				omplete
	•	Unfounded			By Charge C		Rate Sc	
8510 0010 Prisoner Escort, Adult (Local)	35	0	35	0	0	0	0.0%	44
8510 0020 Prisoner Escort, Adult (Out Of Town)	1	0	1	0	0	0	0.0%	1
8510 0030 Prisoner Escort, Youth (Local)	1	0	1	0	0	0	0.0%	1
8510 0040 Prisoner Escort, Youth (Out Of Town)	3	0	3	0	0	0	0.0%	3
8520 0020 Missing Person 12 & older	1	0	1	0	0	0	0.0%	3
8520 0050 Missing Person Located Under 12	1	0	1	0	0	0	0.0%	1
8520 0060 Missing Person Located 12 & older	24	0	24	0	0	0	0.0%	21
8529 Mental Health Act	47	0	47	1	0	0	0.0%	47
8529 0020 Mental Health Act - No Contact with Police	1	0	1	0	0	0	0.0%	1
8529 0110 Mental Health Act - Attempt Suicide	1	0	1	0	0	0	0.0%	1
8529 0120 Mental Health Act - Threat of Suicide	16	0	16	0	0	0	0.0%	17
8529 0130 Mental Health Act - Voluntary Transport	10	0	10	0	0	0	0.0%	13
8529 0140 Mental Health Act - Placed on Form	4	0	4	0	0	0	0.0%	4
8529 0150 Mental Health Act - Apprehension	30	0	30	0	0	0	0.0%	27
8530 0010 Sudden Death - Accidental	0	0	0	0	0	0	0.0%	2
8530 0020 Sudden Death - Suicide	1	0	1	0	0	0	0.0%	2
8530 0030 Sudden Death - Natural Causes	12	0	12	0	0	0	0.0%	11
8530 0040 Sudden Death - Others	1	0	1	1	0	0	0.0%	0
		· · ·	•	.	2	5		2

#### OPTIC All UCR Violation Report From 2024/12/01 to 2024/12/31

						Cleara	ance	
Violation group - Persons and Escorts	Reported	Unfounded	Actual	Not cleared	By Charge	Otherwise	Rate	Complete Solved
8530 0060 Sudden Death - Apparent Overdose/Overdose	2		2	2	0	0	0.0%	1
8540 0020 Warrant - Committal	1	0	1	0	0	0	0.0%	1
8541 Property Damage	C	0	0	0	0	0	0.0%	1
8546 Unwanted Persons	145	0	145	0	0	0	0.0%	96
8546 0200 Hate or Bias Motivated Incident - Non Criminal	C	0	0	0	0	0	0.0%	1
8547 Neighbour Dispute	48	0	48	1	0	0	0.0%	43
8548 Keep the Peace	16	0	16	1	0	0	0.0%	14
8846 0010 Elder Abuse - Crime against the person (Senior)	6	0	6	1	3	3	100.0%	0
8846 0020 Elder Abuse - Property crime (Senior)	16	0	16	16	3	0	18.8%	0
8846 0030 Elder Abuse - Other (Senior)	1	0	1	0	0	0	0.0%	0
8878 0010 Youth victim- Under 12 - Crime against the person	1	0	1	1	1	0	100.0%	0
8879 0010 Youth victim - 12 - 17 - Crime against the person	11	0	11	2	3	9	109.1%	0
	436	0	436	26	10	12	5.0%	356

Veletion group Municipal Licenses						Cleara	nce	
Violation group - Municipal Licenses	Reported	Unfounded	Actual	Not cleared	By Charge	Otherwise	C Rate <sup>S</sup>	Complete Solved
8523 0010 Noise Complaint - Vehicle	2	0	2	0	0	0	0.0%	1
8523 0015 Noise Complaint - Residence	33	0	33	0	0	0	0.0%	25
8523 0016 Noise Complaint - Business	1	0	1	0	0	0	0.0%	1
8523 0020 Noise Complaint - Animal	3	0	3	0	0	0	0.0%	1
8523 0030 Noise Complaint - Others	18	0	18	0	0	0	0.0%	4
	57	0	57	0	0	0	0.0%	32

							Cleara	ince	
Violation group -	- Miscellaneous	Reported	Unfounded	Actual	Not cleared	By Charge	Otherwise	C Rate <sup>S</sup>	omplete olved
8500 0040 Animal Inju	ured	1	0	1	0	0	0	0.0%	0
8500 0050 Animal - O	Other	4	0	4	0	0	0	0.0%	4
8506 Domestic I	Disturbance	88	0	88	4	17	7	27.3%	70
8507 Suspicious	s Person	197	0	197	0	0	0	0.0%	88
8507 0050 Suspected	d Human Trafficking	1	0	1	0	0	0	0.0%	0

Local codes

Local codes

## **Occurrence Stats (All Violations)**

Local codes						From 2024/1	2/01 to 20	)24/12/31
						Cleara		
Violation group - Miscellaneous	Poportor	I Unfounded	Actual	Not		Otherwise	Rate	Complete Solved
8509 0010 Phone - Nuisance - No Charges Laid			Actual 0			0	0.0%	1
8526 0010 Police Information #1	94		94	0		0	0.0%	97
8550 0010 Other #1	170		170	-		0	0.0%	170
8550 0020 Other #2	75		75			0	0.0%	112
8550 0030 Other #3	8		8		0	0	0.0%	8
8550 0040 Other #4	Ę	5 0	5	0	0	0	0.0%	7
8851 Road Rage	2	2 0	2	0	0	0	0.0%	1
8860 0010 Assist Other Police Agency	39	0 0	39	0	0	0	0.0%	37
8860 0020 Assist Ambulance	22	2 0	22	0	0	0	0.0%	26
8860 0025 Assist Children's Aid Society	1	0	1	0	0	0	0.0%	1
8860 0030 Assist Fire Department	ç	0	9	0	0	0	0.0%	9
8860 0050 Assist Govt. Agency - Provincial	1	0	1	0	0	0	0.0%	1
8860 0070 Assist Govt. Agency - Municipal	1	0	1	0	0	0	0.0%	0
8860 0080 Assist Public	110	0 0	110	0	0	0	0.0%	124
8863 0040 Person Well-Being Check	94	0	94	0	0	0	0.0%	89
8870 R.I.D.E. (RIDE)	ç	) 0	9	0	2	0	22.2%	5
8873 0040 Traffic Control - Other	1	0	1	0	0	0	0.0%	1
	932	2 0	932	4	19	7	2.8%	851
						Cleara	ance	
Violation group - Fed/Prov Statutes & Bylaws	Demoster	l linfermedeed	A	Not		Otherwise	Rate	Complete Solved
8562 0010 Noise By-Law		Unfounded	Actual 4			Otherwise 0	0.0%	2
8562 0070 Other Municipal By-Laws	7		7	-		1	42.9%	0
	11	0	11	0	2	1	27.3%	2
	1					Clear		
Violation group - Alarms, Accidents & Deaths				Not		Cleara	earance Complete	
		Unfounded		cleared		Otherwise	Rate	Solved
8501 0030 False Alarm - Accidental Trip	18	8 0	18	0	0	0	0.0%	18
8501 0040 False Alarm - Malfunction	12	2 0	12	0	0	0	0.0%	3
8501 0080 False Alarm - Cancelled	4	0	4	0	0	0	0.0%	4

Local codes	Occurrence Stats (All Viola	alionsj					From 2024/12	2/01 to 202,	4/12/31
							Cleara	nce	
Violation group - Alarms, Accidents & Deaths					Not				omplete
		Reported	Unfounded	Actual	cleared	By Charge	Otherwise	Rate So	lved
8513 0010 Fire - Building		1	0	1	0	0	0	0.0%	1
8513 0020 Fire - Vehicle		1	0	1	0	0	0	0.0%	1
8513 0030 Fire - Other		1	0	1	0	0	0	0.0%	0
		37	0	37	0	0	0	0.0%	27

						Cleara	nce	
Totals	Reported	Unfounded	Actual	Not cleared	By Charge	Otherwise	C Rate <sup>S</sup>	omplete olved
	2573	0	2573	32	236	52	11.2%	2031

	1					Cleara		24/10/31
Violation group - Unknown	Reported	Unfounded	Actual	Not cleared	By Charge			Complete Solved
8532 Suspicious vehicle	37	0	37	0	0	0	0.0%	19
8533 0030 Firearms - Property Disposal/Destruction	2	0	2	0	0	0	0.0%	5
8534 Criminal Record Check - Master Code	1	0	1	0	0	0	0.0%	0
8535 Trouble with Youth	25	0	25	0	0	0	0.0%	16
8543 0005 Executed Warrant - Bench	32	0	32	0	2	0	6.3%	32
8543 0010 Executed Warrant - Committal	2	0	2	0	0	0	0.0%	2
8543 0050 Executed Warrant - Witness	1	0	1	0	0	0	0.0%	0
8543 0060 Executed Warrant - In First Instance (Person)	48	0	48	0	2	0	4.2%	42
8543 0065 Executed Warrant - Probation and Parole	0	0	0	0	0	0	0.0%	2
8543 0070 Executed Warrant - Others	2	0	2	0	0	0	0.0%	2
8543 0080 Executed Warrant - Apprehension and Suspension of Statutory Release	1	0	1	0	0	0	0.0%	1
8543 0090 Search Warrant Executed - Residence	4	0	4	0	0	0	0.0%	3
8571 0030 Registry - Vulnerable Person	12	0	12	0	0	0	0.0%	12
8575 0100 DRUG related occurrence	10	0	10	0	0	11	110.0%	0
8888 FAMILY DISPUTE	47	0	47	1	0	1	2.1%	49
8892 911 call / 911 hang up	13	0	13	0	0	0	0.0%	8
8892 0010 911 hang up - Pocket Dial	1	0	1	0	0	0	0.0%	0
8894 Traffic Hazard - Vehicle/Debris/Animal/Pedestrian	4	0	4	0	1	0	25.0%	2
8899 DUPLICATE OCCURRENCE	43	0	43	0	0	0	0.0%	47
8901 0020 Focused Patrol	7	0	7	0	0	0	0.0%	6
8905 0010 Compliance Check - OSOR	1	0	1	0	0	0	0.0%	1
8911 Conditional Sentence Order (CSO)	2	0	2	1	1	0	50.0%	0
8965 Protest/Demonstration	1	0	1	0	0	0	0.0%	0
	296	0	296	2	6	12	6.1%	249
	1					Cleara	ance	
Violation group - Provincial Statutes	Reported	Unfounded	Actual	Not cleared	By Charge	Otherwise	C <b>Rate</b> S	Complete Solved
8560 Trespass To Property Act	33	0	33	0	10	4	42.4%	20
8832 0010 Compulsory Automobile Insurance Act - No Insurance	9	0	9	0	9	0	100.0%	0

Local codes	Occurrence Stats (All Violatio	///3/				I	From 2024/1	0/01 to 202	4/10/31
							Cleara	ince	
Violation group - Provincial Statutes	Bei	ported	Unfounded	Actual	Not cleared	By Charge	Otherwise	Co Rate <sup>So</sup>	omplete olved
8832 0020 Compulsory Automobile Insurance Act - Not provide ins. Ca		3	0	3	0	3	0	100.0%	0
8832 0030 Compulsory Automobile Insurance Act - Other		1	0	1	0	1	0	100.0%	0
8840 Smoke-Free Ontario Act		1	0	1	0	1	0	100.0%	0
8881 0007 Traffic - 3 day Suspension (Drug/Other)		1	0	1	0	1	0	100.0%	0
8900 0010 Traffic Complaint - HTA		132	0	132	1	0	1	0.8%	38
8900 0020 Traffic Complaint - Charged HTA		144	0	144	0	145	0	100.7%	0
8900 0030 Traffic Complaint - Warned HTA		122	0	122	0	7	74	66.4%	26
8900 0050 Traffic Complaint - Other HTA		8	0	8	0	0	0	0.0%	13
8900 0090 HTA Racing, all 172(1) offences excluding speed over		1	0	1	0	1	0	100.0%	0
8900 0130 Traffic Complaint - Possible Impaired		21	0	21	0	0	0	0.0%	12
		476	0	476	1	178	79	54.0%	109
							Cleara	ince	
Violation group - Property & Vehicles	Rej	ported	Unfounded	Actual	Not cleared	By Charge	Otherwise	Co Rate So	omplete olved
8502 Landlord / Tenant		17	0	17	0	0	0	0.0%	17
8503 0010 Community Service - Display		1	0	1	0	0	0	0.0%	1
8503 0040 Community Service - Presentation		21	0	21	0	0	0	0.0%	22

8503 0010 Community Service - Display	1	0	1	0	0	0	0.0%	1
8503 0040 Community Service - Presentation	21	0	21	0	0	0	0.0%	22
8503 0050 Community Service - Other	29	0	29	0	0	0	0.0%	32
8514 0010 Insecure Condition - Building	1	0	1	0	0	0	0.0%	1
8521 0010 MVC - PERSONAL INJURY (MOTOR VEHICLE COLLISION]	30	0	30	0	14	0	46.7%	16
8521 0020 MVC - PROP. DAM. NON REPORTABLE (MOTOR VEHICLE COLLISION]	28	0	28	0	2	1	10.7%	42
8521 0030 MVC - PROP. DAM. REPORTABLE (MOTOR VEHICLE COLLISION]	125	0	125	0	17	0	13.6%	104
8521 0040 MVC - PROP. DAM. FAILED TO REM (MOTOR VEHICLE COLLISION)	45	0	45	4	1	0	2.2%	2
8521 0060 MVC - FATAL (MOTOR VEHICLE COLLISION)	1	0	1	1	0	0	0.0%	0
8521 0070 MVC - OTHERS (MOTOR VEHICLE COLLISION)	4	0	4	0	0	0	0.0%	3
8527 0005 Found - License Plate	2	0	2	0	0	0	0.0%	2
8527 0007 Found - Computer, parts & accessories	2	0	2	0	0	0	0.0%	2
8527 0020 Found - Personal Accessories	44	0	44	0	0	0	0.0%	51
8527 0040 Found - Household Property	2	0	2	0	0	0	0.0%	2
	1			1				

Local codes

#### **Occurrence Stats (All Violations)**

						Cleara	nce		
Violation group - Property & Vehicles		Reported	Unfounded	Actual	Not cleared	By Charge	Otherwise	Co Rate <sup>So</sup>	omplete olved
8527 0050 Found - Jewellery		2	0	2	0	0	0	0.0%	3
8527 0060 Found - Musical Instruments		1	0	1	0	0	0	0.0%	0
8527 0070 Found - Office Machines & Equipment		0	0	0	0	0	0	0.0%	1
8527 0090 Found - Radio, TV, Sound-Reprod. Equip.		9	0	9	0	0	0	0.0%	9
8527 0100 Found - Sporting Goods, Hobby Equip.		0	0	0	0	0	0	0.0%	1
8527 0110 Found - Machinery & Tools		2	0	2	0	0	0	0.0%	2
8527 0120 Found - Bicycles		13	0	13	0	0	0	0.0%	22
8527 0130 Found - Gun		1	0	1	0	0	0	0.0%	1
8527 0140 Found - Others		24	0	24	0	0	0	0.0%	26
8528 0020 Lost - Personal Accessories		14	0	14	0	0	0	0.0%	1
8528 0050 Lost - Jewellery		3	0	3	0	0	0	0.0%	0
8528 0090 Lost - Radio, TV, Sound-Reprod. Equip.		1	0	1	0	0	0	0.0%	0
8528 0140 Lost - Others		6	0	6	0	0	0	0.0%	0
8531 0010 Towed Veh Private Property		5	0	5	0	0	0	0.0%	4
8531 0020 Towed Veh Public Property		1	0	1	0	0	0	0.0%	1
8531 0040 Towed Veh Crime Scene		1	0	1	0	0	0	0.0%	1
8531 0070 Towed Veh Other		3	0	3	0	0	0	0.0%	3
8545 0010 Vehicle Recovered - Automobile		2	0	2	0	0	0	0.0%	3
8545 0020 Vehicle Recovered - Trucks		1	0	1	0	0	0	0.0%	1
8549 0020 Abandoned Vehicle - Automobile		1	0	1	0	0	0	0.0%	1
		442	0	442	5	34	1	7.9%	377

						Cleara	nce	
Violation group - Persons and Escorts	Reported	Unfounded	Actual	Not cleared	By Charge	Otherwise	Ci Rate <sup>Si</sup>	omplete olved
8510 0010 Prisoner Escort, Adult (Local)	55	0	55	0	0	0	0.0%	55
8510 0020 Prisoner Escort, Adult (Out Of Town)	5	0	5	0	0	0	0.0%	7
8510 0040 Prisoner Escort, Youth (Out Of Town)	1	0	1	0	0	0	0.0%	1
8520 0050 Missing Person Located Under 12	1	0	1	0	0	0	0.0%	1
8520 0060 Missing Person Located 12 & older	27	0	27	0	0	0	0.0%	26

Local codes

#### **Occurrence Stats (All Violations)**

#### OPTIC All UCR Violation Report From 2024/10/01 to 2024/10/31

LUCALCO							Г	10111 2024/1	0/01 10 20	24/10/31
								Cleara		
Violatio	on group - Persons and Escorts	Repor	ted	Unfounded	Actual	Not cleared	By Charge	Otherwise	C Rate <sup>S</sup>	Complete Solved
8529	Mental Health Act		4	0	4	0	0	0	0.0%	4
8529 002	20 Mental Health Act - No Contact with Police		1	0	1	0	0	0	0.0%	0
8529 011	10 Mental Health Act - Attempt Suicide		1	0	1	0	0	0	0.0%	3
8529 012	20 Mental Health Act - Threat of Suicide		10	0	10	0	0	0	0.0%	11
8529 013	30 Mental Health Act - Voluntary Transport		17	0	17	0	0	0	0.0%	14
8529 014	40 Mental Health Act - Placed on Form		9	0	9	0	0	0	0.0%	8
8529 015	50 Mental Health Act - Apprehension		37	0	37	0	0	0	0.0%	43
8530 001	10 Sudden Death - Accidental		2	0	2	1	0	0	0.0%	0
8530 002	20 Sudden Death - Suicide		0	0	0	0	0	0	0.0%	1
8530 003	30 Sudden Death - Natural Causes		10	0	10	0	0	0	0.0%	12
8530 004	40 Sudden Death - Others		1	0	1	1	0	0	0.0%	0
8530 006	50 Sudden Death - Apparent Overdose/Overdose		1	0	1	1	0	0	0.0%	4
8541	Property Damage		1	0	1	0	0	0	0.0%	0
8546	Unwanted Persons		133	0	133	0	0	0	0.0%	94
8547	Neighbour Dispute		32	0	32	0	0	0	0.0%	40
8548	Keep the Peace		17	0	17	0	0	0	0.0%	15
8846 001	10 Elder Abuse - Crime against the person (Senior)		11	0	11	5	5	0	45.5%	0
8846 002	20 Elder Abuse - Property crime (Senior)		30	0	30	28	1	0	3.3%	0
8878 002	20 Youth victim - Under 12 - Property crime		0	0	0	0	1	0	0.0%	0
8879 001	10 Youth victim - 12 - 17 - Crime against the person		10	0	10	4	1	3	40.0%	0
8879 002	20 Youth victim - 12 - 17 - Property crime		1	0	1	1	0	0	0.0%	0
		4	417	0	417	41	8	3	2.6%	339
								Cleara	ince	
Violatio	on group - Municipal Licenses	Repor	ted	Unfounded	Actual	Not cleared	By Charge	Otherwise	C Rate <sup>S</sup>	Complete Solved
8523 001	10 Noise Complaint - Vehicle		2	0	2	0	0	0	0.0%	2
8523 001	15 Noise Complaint - Residence		40	0	40	0	0	0	0.0%	28
8523 002	20 Noise Complaint - Animal		4	0	4	0	0	0	0.0%	2
		I								

Local codes	,					From 2024/10	0/01 to 202	24/10/31
						Cleara	nce	
Violation group - Municipal Licenses				Not				omplete
	Reported	Unfounded	Actual	cleared	By Charge	Otherwise	Rate So	olved
8523 0030 Noise Complaint - Others	35	0	35	0	0	0	0.0%	12
	81	0	81	0	0	0	0.0%	44

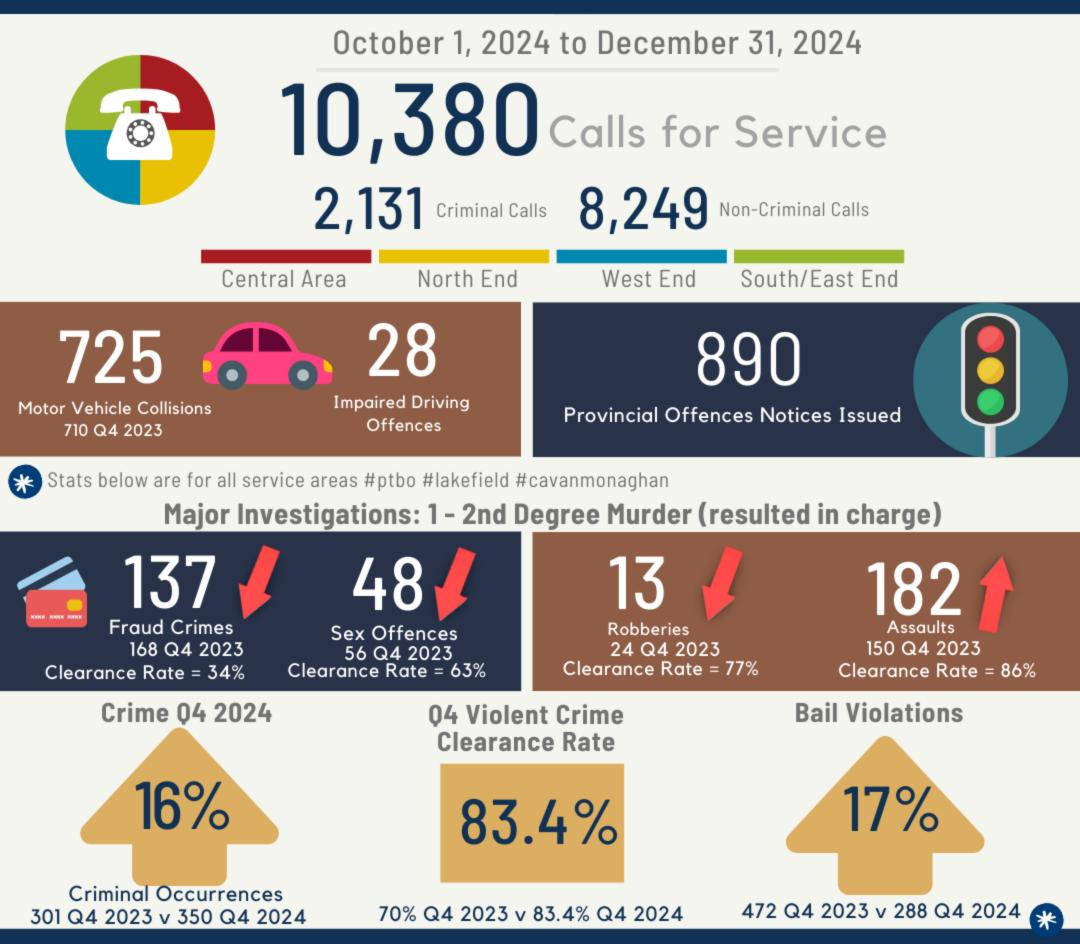
						Cleara		
Violation group - Miscellaneous	Reported	Unfounded	Actual	Not cleared	By Charge	Otherwise	Rate <sup>(</sup>	Complete Solved
8500 0006 Animal - Left in Vehicle	1	0	1	0	0	0	0.0%	0
8500 0010 Animal Rabid	1	0	1	0	0	0	0.0%	1
8500 0020 Animal Bite	1	0	1	0	0	0	0.0%	1
8500 0030 Animal Stray	1	0	1	0	0	0	0.0%	1
8500 0050 Animal - Other	7	0	7	0	0	1	14.3%	5
8506 Domestic Disturbance	109	0	109	4	29	7	33.0%	121
8507 Suspicious Person	255	0	255	0	0	0	0.0%	91
8508 0040 Drive/care and control vehicle/boat - cannabis available/open baggage	2	0	2	0	2	0	100.0%	0
8509 0010 Phone - Nuisance - No Charges Laid	6	0	6	0	0	0	0.0%	7
8509 0030 Phone - Threatening - No Charges Laid	1	0	1	0	0	0	0.0%	0
8526 0010 Police Information #1	146	0	146	0	0	1	0.7%	160
8550 0010 Other #1	220	0	220	0	0	0	0.0%	214
8550 0020 Other #2	96	0	96	3	0	0	0.0%	38
8550 0030 Other #3	10	0	10	0	0	0	0.0%	9
8550 0040 Other #4	4	0	4	0	0	0	0.0%	5
8860 0010 Assist Other Police Agency	34	0	34	0	0	0	0.0%	34
8860 0020 Assist Ambulance	23	0	23	0	0	0	0.0%	22
8860 0025 Assist Children's Aid Society	1	0	1	0	0	0	0.0%	1
8860 0030 Assist Fire Department	11	0	11	0	0	0	0.0%	10
8860 0080 Assist Public	179	0	179	0	0	0	0.0%	202
8863 0040 Person Well-Being Check	75	0	75	0	0	0	0.0%	65
8870 R.I.D.E. (RIDE)	1	0	1	0	0	0	0.0%	1
	1184	0	1184	7	31	9	3.4%	988

Local codes	Occurrence Stats (All Violations)					From 2024/2	10/01 to 20	24/10/31
						Cleara	ance	
Violation group - Fed/Prov Statutes & Bylaws				Not				Complete
	Reported	Unfounded	Actual	cleared	By Charge	Otherwise	Rate <sup>S</sup>	olvea
8562 0010 Noise By-Law	2	0	2	0	0	2	100.0%	1
8562 0070 Other Municipal By-Laws	13	0	13	0	2	5	53.8%	4
	15	0	15	0	2	7	60.0%	5
						Cleara	ance	
Violation group - Alarms, Accidents & Deaths				Not				Complete
	Reported	Unfounded	Actual	cleared	By Charge	Otherwise	Rate <sup>S</sup>	olved
8501 0030 False Alarm - Accidental Trip	12	0	12	0	0	0	0.0%	12
8501 0040 False Alarm - Malfunction	11	0	11	0	0	0	0.0%	1
8501 0080 False Alarm - Cancelled	2	0	2	0	0	0	0.0%	3
8513 0030 Fire - Other	2	0	2	0	0	0	0.0%	1
		0	27	0	0	0	0.0%	17

					Clearance					
				Not				omplete		
Totals	Reported	Unfounded	Actual	cleared	d By Charge Otherwise I		Rate So	olved		
	2938	0	2938	56	259	111	12.6%	2128		

# Peterborough Police Service 2024 Fourth Quarter Snapshot





Peterborough Police Service Board - Board Report



## **Public Session**

10.	Peterborough Police Service Board
From:	Craig Ralph, Inspector of Operations
Report Date:	Friday, February 7, 2025
Meeting Date:	Tuesday, March 18, 2025
Subject:	Q4 Policing Activity Report – Cavan Monaghan Township

Chair and Members of the

#### Purpose

To.

This report is prepared to inform the Board and Mayor Matthew Graham and members of Cavan Monaghan Council of the policing activities in the Township of Cavan Monaghan for the fourth quarter of 2024.

#### Recommendation

It is recommended that the Board receive this Report for their information, and the contents be distributed to Mayor Graham.

#### Work Rate

In the fourth quarter of 2024, there were 28 criminal offence-related occurrences reported in the Township of Cavan Monaghan, a decrease 26.3% of from the 38-criminal offence-related calls reported during the same period in 2023.

This breakdown highlights the 28 various criminal offences. These incidents included:

- \* utter threats
- \* mischief
- \* assault level 1
- \* sexual interference
- \* child pornography
- \* sexual assault
- \* possession of weapons
- \* dangerous operation
- \* impaired operation

Page 1 of 3

In the fourth quarter of 2024, there were 478 noncriminal-offence calls for service, representing an increase of 32% from the 362 reported during the same period in 2023.

#### Specialty Unit Requirements

There were no incidents in the fourth quarter of 2024 that required a Specialty Unit response from the Ontario Provincial Police or Durham Regional Police.

Specialty Unit responses are those that exceed the capabilities of the Peterborough Police Service, e.g. Hostage Rescue Unit.

#### **Community Services**

The Community Services Unit has dedicated officers assigned to the Township's schools, tasked with the essential mission of supporting staff in fostering a safe and inclusive learning environment for all students and faculty members.

During the fourth quarter of 2024, school officers conducted a total of 20 school visits across both elementary schools and one high school. 17 lockdown drills were completed due to time of school year.

#### Traffic Enforcement

In the fourth quarter of 2024, the Traffic Unit conducted two RIDE traffic details resulting in 186 vehicles being checked. Speeding will continue to be monitored in areas identified and will be supported by speed measuring data collection.

In the fourth quarter of 2024, there were a total of 167 Provincial Offence Notices (PONs) issued, up from 114 Provincial Offence Notices issued during the same period in 2023.

2020	2021	2022	2023	2024	+/- % 2023/2024
286	136	283	114	167	+46.5%

Five-year Provincial Offences comparison of the third quarter of 2024:

#### Collisions

There were 27 collisions reported in the fourth quarter of 2024, compared to 26, during the same period in 2023.



#### Overtime

Overtime and statutory holiday hours related to activities in the Township for the fourth quarter of 2024 amounts to an approximate cost of \$2,591.59 a decrease of 24.7% from \$3,441.65 in 2023.

#### Summary

Five-year comparison of the fourth quarter reported Occurrence Stats (All Violations) for Offence and Non-Offence calls for service in Cavan-Monaghan Township:

2020	2021	2022	2023	2024	+/- % 2023/2024
356	415	396	416	506	+21.6

A complete summary of both offence and non-offence statistics is attached.

- Prepared by: Craig Ralph, Inspector of Operations
- Reviewed by: Jamie Hartnett, Deputy Chief of Police
- Submitted by: Stuart Betts, Chief of Police

#### **Occurrence Stats (All Violations)**

5	i					1101112024/		021/12/0
on group - Unknown						Cleara		Complete
on group - onknown	Reported	Unfounded	Actual		By Charge	Otherwise	Rate	Complete Solved
Suspicious vehicle	8	0	8	0	0	0	0.0%	į
Trouble with Youth	3	0	3	0	0	0	0.0%	2
60 Executed Warrant - In First Instance (Person)	0	0	0	0	0	0	0.0%	1
FAMILY DISPUTE	5	0	5	0	0	0	0.0%	e
911 call / 911 hang up	1	0	1	0	0	0	0.0%	1
Traffic Hazard - Vehicle/Debris/Animal/Pedestrian	1	0	1	0	0	0	0.0%	1
DUPLICATE OCCURRENCE	2	0	2	0	0	0	0.0%	4
20 Focused Patrol	4	0	4	0	0	0	0.0%	4
10 Bullying (School)	1	0	1	0	0	1	100.0%	C
	25	0	25	0	0	1	4.0%	24
	1					Clear	ance	
on group - Violent				Not				Complete
	1			0				C
	1	0	1	1	0	0	0.0%	(
	2	0	2	0	1	1	100.0%	C
	0	0	0	0	0	1	0.0%	C
10 Utter Threats to Person	3	0	3	0	1	2	100.0%	0
	7	0	7	1	2	5	100.0%	C
						Cleara	ance	
on group - Provincial Statutes	Poported	Unfounded	Actual	Not	By Chargo	Otherwise		Complete Solved
06 Liquor Licence and Control Act, 2019 - Motor vehicle/vessel	1	0	<u>Actual</u>	0100100	1 Dy Charge			(
Trespass To Property Act	0		0	0	0	0	0.0%	1
20 Compulsory Automobile Insurance Act - Not provide ins. Card	1	0	1	0	1	0		(
30 Compulsory Automobile Insurance Act - Other	6	0	6	0	6	0		C
10 Traffic Complaint - HTA	49	0		0	0	0		20
20 Traffic Complaint - Charged HTA				0				(
30 Traffic Complaint - Warned HTA	34		34	0	11	12	67.6%	17
30 Traine Complaint - Warned HTA		U						
	on group - Unknown           Suspicious vehicle           Trouble with Youth           10           10           Executed Warrant - In First Instance (Person)           FAMILY DISPUTE           11           11           11           11           11           11           12           11           12           11           12           11           12           12           13           14           15           16           17           17           18           19           19           10           10           11           11           12           13           14           14           15           16           17           18           19           11           11           12           12           13           14           14           15 <td>on group - Unknown         Reported           Suspicious vehicle         8           Trouble with Youth         3           j0 Executed Warant - In First Instance (Person)         0           FAMILY DISPUTE         5           911 call / 911 hang up         1           Traffic Hazard - Vehicle/Debris/Animal/Pedestrian         1           DUPLICATE OCCURRENCE         2           20 Focused Patrol         4           10 Bullying (School)         1           11 Sexual Assault         1           Sexual Assault         1           Sexual Interference         1           Assault - Level 1         2           Criminal Harassment         0           10 Utter Threats to Person         3           11 Trespass To Property Act         0           12 Liquor Licence and Control Act, 2019 - Motor vehicle/vessel         1           13 Compulsory Automobile Insurance Act - Not provide ins. Card         1           14 Compulsory Automobile Insurance Act - Other         6           15 Complaint - HTA         49</td> <td>Congroup - Unknown         Reported         Unfounded           Suspicious vehicle         3         0           Trouble with Youth         3         0           50         Executed Warrant - In First Instance (Person)         0         0           FAMILY DISPUTE         5         00           911 call / 911 hang up         1         0           Traffic Hazard - Vehicle/Debris/Animal/Pedestrian         1         0           DUPLICATE OCCURRENCE         2         0           10         Bullying (School)         4         0           10         Bullying (School)         25         0           cong group - Violent         Reported         1         0           Sexual Assault         1         0         0           Sexual Interference         1         0         0           Assault - Level 1         0         0         0         0         0           10         Utter Threats to Person         3         0         0         0           10         Utter Threats to Person         3         0         0         0           11         0         1         0         0         0         0         0         0&lt;</td> <td>Reported         Unfounded         Actual           Suspicious vehicle         8         0         8           Trouble with Youth         3         0         3           50         Executed Warrant - In First Instance (Person)         0         0         0           FAMILY DISPUTE         55         911 call / 911 hang up         1         0         1           Traffic Hazard - Vehicle/Debris/Animal/Pedestrian         1         0         1         0         1           DUPLICATE OCCURRENCE         2         0         2         0         2         0         2           80         Sexual Patrol         1         0         1         0         1         0         1           91         Bullying (School)         1         2         0         2</td> <td>on group - Unknown         Not Reported         Unfounded         Actual         Cleared           Suspicious vehicle         8         0         8         0           Trouble with Youth         3         0         0         0         0           90 Executed Warrant - In First Instance (Person)         0         0         0         0         0           FAMILY DISPUTE         5         0         1         0         1         0           911 call / 911 hang up         1         0         1         0         1         0           Traffic Hazard - Vehicle/Debris/Animal/Pedestrian         1         0         2         0         2         0           10         DUPLICATE OCCURRENCE         2         0         2         0         2         0           10         Dutlying (School)         1         0         1         0         1         0           10         Butlying (School)         1         0         1         0         1         0           10         Butlying (School)         1         0         1         0         1         0           10         Butlying (School)         1         0         1</td> <td>subjectious vehicle         Infounde         Actual         Note         By Charge           Suspicious vehicle         8         0         8         0</td> <td>n group - Unknown         Reporte         Unformed         Reporte         Unformed         Reporte         Number of the status         <th< td=""><td>bit         Classical         Clas         Clas         Classical</td></th<></td>	on group - Unknown         Reported           Suspicious vehicle         8           Trouble with Youth         3           j0 Executed Warant - In First Instance (Person)         0           FAMILY DISPUTE         5           911 call / 911 hang up         1           Traffic Hazard - Vehicle/Debris/Animal/Pedestrian         1           DUPLICATE OCCURRENCE         2           20 Focused Patrol         4           10 Bullying (School)         1           11 Sexual Assault         1           Sexual Assault         1           Sexual Interference         1           Assault - Level 1         2           Criminal Harassment         0           10 Utter Threats to Person         3           11 Trespass To Property Act         0           12 Liquor Licence and Control Act, 2019 - Motor vehicle/vessel         1           13 Compulsory Automobile Insurance Act - Not provide ins. Card         1           14 Compulsory Automobile Insurance Act - Other         6           15 Complaint - HTA         49	Congroup - Unknown         Reported         Unfounded           Suspicious vehicle         3         0           Trouble with Youth         3         0           50         Executed Warrant - In First Instance (Person)         0         0           FAMILY DISPUTE         5         00           911 call / 911 hang up         1         0           Traffic Hazard - Vehicle/Debris/Animal/Pedestrian         1         0           DUPLICATE OCCURRENCE         2         0           10         Bullying (School)         4         0           10         Bullying (School)         25         0           cong group - Violent         Reported         1         0           Sexual Assault         1         0         0           Sexual Interference         1         0         0           Assault - Level 1         0         0         0         0         0           10         Utter Threats to Person         3         0         0         0           10         Utter Threats to Person         3         0         0         0           11         0         1         0         0         0         0         0         0<	Reported         Unfounded         Actual           Suspicious vehicle         8         0         8           Trouble with Youth         3         0         3           50         Executed Warrant - In First Instance (Person)         0         0         0           FAMILY DISPUTE         55         911 call / 911 hang up         1         0         1           Traffic Hazard - Vehicle/Debris/Animal/Pedestrian         1         0         1         0         1           DUPLICATE OCCURRENCE         2         0         2         0         2         0         2           80         Sexual Patrol         1         0         1         0         1         0         1           91         Bullying (School)         1         2         0         2	on group - Unknown         Not Reported         Unfounded         Actual         Cleared           Suspicious vehicle         8         0         8         0           Trouble with Youth         3         0         0         0         0           90 Executed Warrant - In First Instance (Person)         0         0         0         0         0           FAMILY DISPUTE         5         0         1         0         1         0           911 call / 911 hang up         1         0         1         0         1         0           Traffic Hazard - Vehicle/Debris/Animal/Pedestrian         1         0         2         0         2         0           10         DUPLICATE OCCURRENCE         2         0         2         0         2         0           10         Dutlying (School)         1         0         1         0         1         0           10         Butlying (School)         1         0         1         0         1         0           10         Butlying (School)         1         0         1         0         1         0           10         Butlying (School)         1         0         1	subjectious vehicle         Infounde         Actual         Note         By Charge           Suspicious vehicle         8         0         8         0	n group - Unknown         Reporte         Unformed         Reporte         Unformed         Reporte         Number of the status         Number of the status <th< td=""><td>bit         Classical         Clas         Clas         Classical</td></th<>	bit         Classical         Clas         Clas         Classical

Violation group - Provincial Statutes						Cleara	ance	
		Not		t			Complete	
	Reported	Unfounded	Actual	cleared	By Charge	Otherwise	Rate	Solved
8900 0090 HTA Racing, all 172(1) offences excluding speed over	2	0	2	0	2	0	100.0%	0
8900 0130 Traffic Complaint - Possible Impaired	5	0	5	0	0	0	0.0%	2
	212	0	212	0	135	12	69.3%	44

					Clearance				
Violation group - Property & Vehicles	Reported	Unfounded	Actual	Not cleared	By Charge	Otherwise	Rate	Complete Solved	
8502 Landlord / Tenant	4	0	4	0	0	0	0.0%	2	
8503 0010 Community Service - Display	1	0	1	0	0	0	0.0%	1	
8503 0040 Community Service - Presentation	3	0	3	0	0	0	0.0%	3	
8503 0050 Community Service - Other	5	0	5	0	0	0	0.0%	5	
8514 0030 Insecure Condition - Others	1	0	1	0	0	0	0.0%	1	
8521 0010 MVC - PERSONAL INJURY (MOTOR VEHICLE COLLISION]	4	0	4	0	2	0	50.0%	0	
8521 0020 MVC - PROP. DAM. NON REPORTABLE (MOTOR VEHICLE COLLISION]	9	0	9	0	1	0	11.1%	7	
8521 0030 MVC - PROP. DAM. REPORTABLE (MOTOR VEHICLE COLLISION]	12	0	12	0	2	0	16.7%	10	
8521 0070 MVC - OTHERS (MOTOR VEHICLE COLLISION)	2	0	2	0	0	0	0.0%	2	
8527 0020 Found - Personal Accessories	1	0	1	0	0	0	0.0%	1	
8531 0020 Towed Veh Public Property	1	0	1	0	0	0	0.0%	1	
8549 0020 Abandoned Vehicle - Automobile	1	0	1	0	0	0	0.0%	1	
	44	0	44	0	5	0	11.4%	34	

						nce		
Violation group - Property	Papartad	Unfounded	Actual	Not	By Charge	Othonwiso	Co Rate <sup>So</sup>	omplete
2120 0020 Break & Enter - Business	Reported 2	01110u11ded 0	Actual 2	cieareu 2	By Charge	000000000000000000000000000000000000000	0.0%	0
2120 0020 Break & enter - Residence	2	0	2	2	0	0	0.0%	0
2130 0190 Theft Over \$5,000 - Trailers	1	0	1	1	0	0	0.0%	0
2140 0140 Theft Under \$5,000 - Bicycles	1	0	1	1	0	0	0.0%	0
2140 0180 Theft Under \$5,000 - Persons	3	0	3	3	0	0	0.0%	0
2160 0010 Fraud - Steal/Forge/Poss./Use Credit Card	1	0	1	1	0	0	0.0%	0
2160 0060 Fraud - Money/property/security Over \$5,000	1	0	1	1	0	0	0.0%	0
2160 0070 Fraud - Money/property/security Under \$5,000	4	0	4	3	0	0	0.0%	0
				I				

#### Occurrence Stats (All Violations)

						Cleara	nce	
Violation group - Property	Reported	Unfounded	Actual	Not cleared	By Charge	Otherwise	Co Rate <sup>So</sup>	mplete Ived
2170 Mischief	1	0	1	1	0	0	0.0%	0
	16	0	16	15	0	0	0.0%	0

						Cleara		
Violation group - Persons and Escorts	Reported	Unfounded	Actual	Not cleared	By Charge	Otherwise	Ci Rate <sup>Si</sup>	omplete olved
8520 0020 Missing Person 12 & older	1	0	1	0	0	0	0.0%	1
8520 0060 Missing Person Located 12 & older	21	0	21	0	0	0	0.0%	18
8529 Mental Health Act	2	0	2	0	0	0	0.0%	2
8529 0110 Mental Health Act - Attempt Suicide	1	0	1	0	0	0	0.0%	1
8529 0120 Mental Health Act - Threat of Suicide	1	0	1	0	0	0	0.0%	1
8529 0130 Mental Health Act - Voluntary Transport	2	0	2	0	0	0	0.0%	2
8529 0150 Mental Health Act - Apprehension	3	0	3	0	0	0	0.0%	4
8530 0020 Sudden Death - Suicide	1	0	1	0	0	0	0.0%	1
8530 0030 Sudden Death - Natural Causes	1	0	1	0	0	0	0.0%	1
8530 0040 Sudden Death - Others	1	0	1	1	0	0	0.0%	0
8546 Unwanted Persons	3	0	3	0	0	0	0.0%	2
8547 Neighbour Dispute	1	0	1	0	0	0	0.0%	1
8548 Keep the Peace	5	0	5	1	0	0	0.0%	4
8846 0020 Elder Abuse - Property crime (Senior)	1	0	1	1	0	0	0.0%	0
8846 0030 Elder Abuse - Other (Senior)	1	0	1	0	0	0	0.0%	0
8879 0010 Youth victim - 12 - 17 - Crime against the person	3	0	3	1	1	1	66.7%	0
	48	0	48	4	1	1	4.2%	38
	1					Cleara	ince	
Violation group - Other	Reported	Unfounded	Actual	Not cleared	By Charge	Otherwise	Ci Rate <sup>Si</sup>	omplete olved
3375 0010 Offensive Weapons - Possession of Weapons	1	0	1	0	1	0	100.0%	0
3456 Child Pornography - Making or distributing	1	0	1	1	0	0	0.0%	0
	2	0	2	1	1	0	50.0%	0

						Cleara	nce	
Violation group - Municipal Licenses	icipal Licenses							mplete
	Reported	Unfounded	Actual	cleared	By Charge	Otherwise	Rate So	ived
8523 0015 Noise Complaint - Residence	3	0	3	0	0	0	0.0%	2
8523 0016 Noise Complaint - Business	2	0	2	0	0	0	0.0%	3
	5	0	5	0	0	0	0.0%	5

						Clear	ance	
Violation group - Miscellaneous	Reported	Unfounded	Actual	Not cleared	By Charge	Otherwise	C Rate <sup>S</sup>	Complete Solved
8500 0010 Animal Rabid	1	0	1	0	0	0	0.0%	1
8500 0030 Animal Stray	1	0	1	0	0	0	0.0%	1
8500 0040 Animal Injured	1	0	1	0	0	0	0.0%	0
8500 0050 Animal - Other	2	0	2	0	0	0	0.0%	2
8506 Domestic Disturbance	17	0	17	1	0	3	17.6%	18
8507 Suspicious Person	8	0	8	0	0	0	0.0%	2
8507 0050 Suspected Human Trafficking	1	0	1	0	0	0	0.0%	0
8508 0040 Drive/care and control vehicle/boat - cannabis available/open baggage	1	0	1	0	1	0	100.0%	0
8526 0010 Police Information #1	25	0	25	0	0	0	0.0%	27
8550 0010 Other #1	19	0	19	0	0	0	0.0%	21
8550 0020 Other #2	10	0	10	0	0	0	0.0%	9
8860 0010 Assist Other Police Agency	5	0	5	0	0	0	0.0%	6
8860 0020 Assist Ambulance	2	0	2	0	0	0	0.0%	2
8860 0030 Assist Fire Department	1	0	1	0	0	0	0.0%	1
8860 0080 Assist Public	20	0	20	0	0	0	0.0%	25
8863 0040 Person Well-Being Check	6	0	6	0	0	0	0.0%	6
8873 0040 Traffic Control - Other	1	0	1	0	0	0	0.0%	1
	121	0	121	1	1	3	3.3%	122
						Clear	ance	
Violation group - Fed/Prov Statutes & Bylaws	Reported	Unfounded	Actual	Not cleared	By Charge	Otherwise	C <b>Rate</b> S	Complete Solved
8562 0070 Other Municipal By-Laws	16	0	16	0	1	14	93.8%	0
	16	0	16	0	1	14	93.8%	0

						1101112024/	10/01 10 21	21/12/01
						Clear	ance	
Violation group - Driving Offences				Not				Complete
	Reported	Unfounded	Actual	cleared	By Charge	Otherwise	Rate	Solved
9133 DANGEROUS OPERATION - EVADE POLICE (PURSUIT)	1	0	1	1	0	0	0.0%	0
9230 0020 Impaired Operation (Alcohol) - Motor Vehicle	1	0	1	0	1	0	100.0%	0
9237 Operation while impaired (unspecified)	1	0	1	0	1	0	100.0%	0
	3	0	3	1	2	0	66.7%	0
	l				Clearand		ance	
Violation group - Alarms, Accidents & Deaths				Not				Complete
	Reported	Unfounded	Actual	cleared	By Charge	Otherwise	Rate	Solved
8501 0030 False Alarm - Accidental Trip	2	0	2	0	0	0	0.0%	2
8501 0040 False Alarm - Malfunction	2	0	2	0	0	0	0.0%	1
8501 0080 False Alarm - Cancelled	1	0	1	0	0	0	0.0%	1
8513 0010 Fire - Building	2	0	2	0	0	0	0.0%	2
	7	0	7	0	0	0	0.0%	6

						Cleara	nce	
Totals	Deve evite d	l lucía un da d	Astual	Not	Dy Charge	Otherwise		omplete
Totais	Reported	Uniounded	Actual	cleared	By Charge	Otherwise	Rate of	
	506	0	506	23	148	36	36.4%	273

							Cleara	ance	
Violatio	on group - Unknown				Not			(	Complete
		Reported	Unfounded	Actual	cleared	By Charge	Otherwise	Rate S	Solved
8532	Suspicious vehicle	8	0	8	0	0	0	0.0%	5
8535	Trouble with Youth	2	0	2	0	0	0	0.0%	2
8543 006	0 Executed Warrant - In First Instance (Person)	0	0	0	0	0	0	0.0%	1
8888	FAMILY DISPUTE	5	0	5	0	0	0	0.0%	6
8892	911 call / 911 hang up	1	0	1	0	0	0	0.0%	1
8894	Traffic Hazard - Vehicle/Debris/Animal/Pedestrian	1	0	1	0	0	0	0.0%	1
8899	DUPLICATE OCCURRENCE	2	0	2	0	0	0	0.0%	4
8901 002	0 Focused Patrol	4	0	4	0	0	0	0.0%	4
8971 001	0 Bullying (School)	1	0	1	0	0	1	100.0%	0
		24	0	24	0	0	1	4.2%	24

	1					Cleara	ance	
Violation group - Provincial Statutes	Reported	Unfounded	Actual	Not cleared	By Charge	Otherwise	( Rate <sup>S</sup>	Complete Solved
8560 Trespass To Property Act	0	0	0	0	0	0	0.0%	1
8832 0020 Compulsory Automobile Insurance Act - Not provide ins. Card	1	0	1	0	1	0	100.0%	0
8832 0030 Compulsory Automobile Insurance Act - Other	6	0	6	0	6	0	100.0%	0
8900 0010 Traffic Complaint - HTA	49	0	49	0	0	0	0.0%	20
8900 0020 Traffic Complaint - Charged HTA	112	0	112	0	114	0	101.8%	0
8900 0030 Traffic Complaint - Warned HTA	34	0	34	0	11	12	67.6%	17
8900 0050 Traffic Complaint - Other HTA	2	0	2	0	0	0	0.0%	4
8900 0090 HTA Racing, all 172(1) offences excluding speed over	2	0	2	0	2	0	100.0%	0
8900 0130 Traffic Complaint - Possible Impaired	5	0	5	0	0	0	0.0%	2
	211	0	211	0	134	12	69.2%	44

						Cleara	nce	
Violation group - Property & Vehicles	Reported	Unfounded	Actual	Not cleared	By Charge	Otherwise	Co Rate <sup>So</sup>	omplete blved
8502 Landlord / Tenant	4	0	4	0	0	0	0.0%	2
8503 0010 Community Service - Display	1	0	1	0	0	0	0.0%	1
8503 0040 Community Service - Presentation	3	0	3	0	0	0	0.0%	3
8503 0050 Community Service - Other	5	0	5	0	0	0	0.0%	5

: AREA6 Local codes

#### **Occurrence Stats (All Violations)**

						Cleara	ince	
Violation group - Property & Vehicles	Reported	Unfounded	Actual	Not cleared	By Charge	Otherwise	Rate <sup>5</sup>	Complete Solved
8514 0030 Insecure Condition - Others	1	0	1	0	0	0	0.0%	1
8521 0010 MVC - PERSONAL INJURY (MOTOR VEHICLE COLLISION]	4	0	4	0	2	0	50.0%	0
8521 0020 MVC - PROP. DAM. NON REPORTABLE (MOTOR VEHICLE COLLISION]	9	0	9	0	1	0	11.1%	7
8521 0030 MVC - PROP. DAM. REPORTABLE (MOTOR VEHICLE COLLISION]	12	0	12	0	2	0	16.7%	10
8521 0070 MVC - OTHERS (MOTOR VEHICLE COLLISION)	2	0	2	0	0	0	0.0%	2
8527 0020 Found - Personal Accessories	1	0	1	0	0	0	0.0%	1
8531 0020 Towed Veh Public Property	1	0	1	0	0	0	0.0%	1
8549 0020 Abandoned Vehicle - Automobile	1	0	1	0	0	0	0.0%	1
	44	0	44	0	5	0	11.4%	34

							Cleara	ince	
Violat	ion group - Persons and Escorts				Not				omplete
		Reported	Unfounded	Actual	cleared	By Charge	Otherwise	Rate <sup>So</sup>	
8520 00	020 Missing Person 12 & older	1	0	1	0	0	0	0.0%	1
8520 00	060 Missing Person Located 12 & older	21	0	21	0	0	0	0.0%	18
8529	Mental Health Act	2	0	2	0	0	0	0.0%	2
8529 01	10 Mental Health Act - Attempt Suicide	1	0	1	0	0	0	0.0%	1
8529 01	120 Mental Health Act - Threat of Suicide	1	0	1	0	0	0	0.0%	1
8529 01	130 Mental Health Act - Voluntary Transport	2	0	2	0	0	0	0.0%	2
8529 01	150 Mental Health Act - Apprehension	3	0	3	0	0	0	0.0%	4
8530 00	)20 Sudden Death - Suicide	1	0	1	0	0	0	0.0%	1
8530 00	)30 Sudden Death - Natural Causes	1	0	1	0	0	0	0.0%	1
8530 00	)40 Sudden Death - Others	1	0	1	1	0	0	0.0%	0
8546	Unwanted Persons	3	0	3	0	0	0	0.0%	2
8547	Neighbour Dispute	1	0	1	0	0	0	0.0%	1
8548	Keep the Peace	5	0	5	1	0	0	0.0%	4
8846 00	020 Elder Abuse - Property crime (Senior)	1	0	1	1	0	0	0.0%	0
8846 00	)30 Elder Abuse - Other (Senior)	1	0	1	0	0	0	0.0%	0
8879 00	)10 Youth victim - 12 - 17 - Crime against the person	3	0	3	1	1	1	66.7%	0
		48	0	48	4	1	1	4.2%	38

: AREA6 Local codes

						Cleara	nce	
Violation group - Municipal Licenses	Reported	Unfounded	Actual	Not cleared	By Charge	Otherwise	Rate	Complete Solved
8523 0015 Noise Complaint - Residence	3	0	3	0	0	0	0.0%	2
8523 0016 Noise Complaint - Business	2	0	2	0	0	0	0.0%	3
	5	0	5	0	0	0	0.0%	5

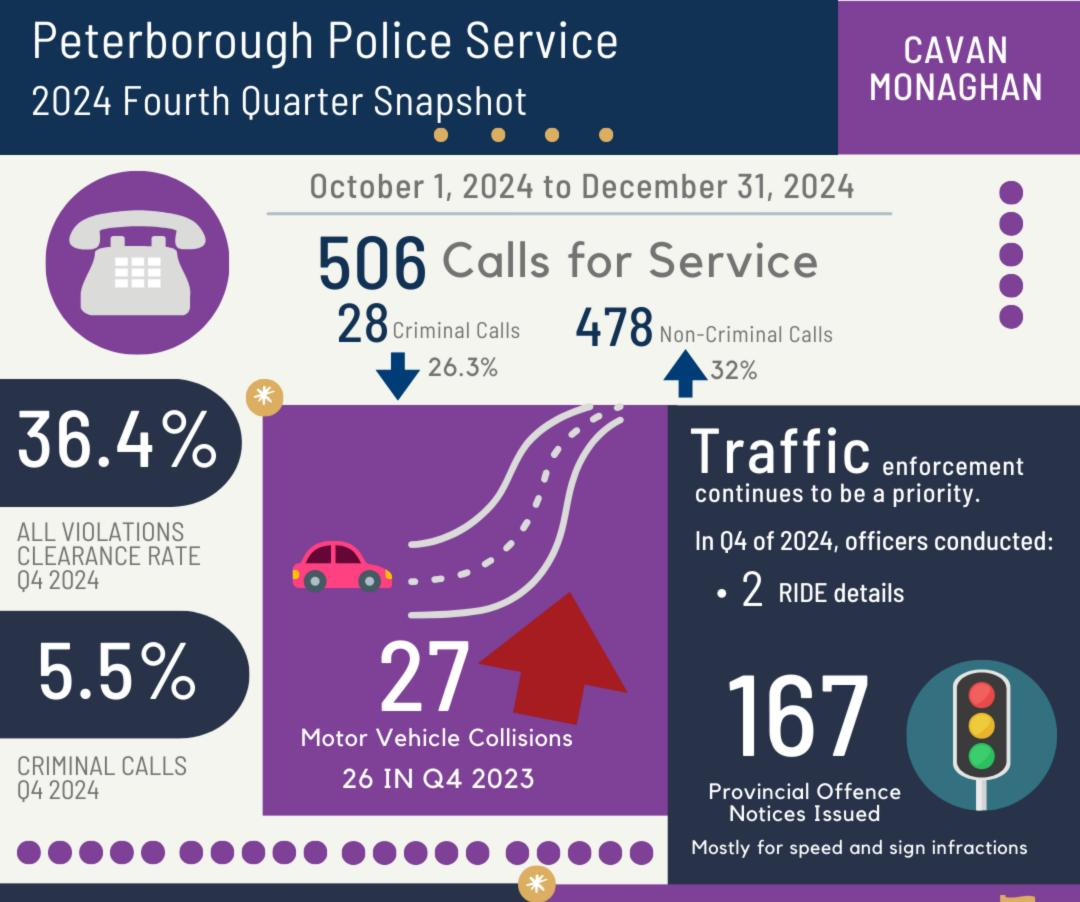
						Cleara		
Violation group - Miscellaneous	Reported	Unfounded	Actual	Not cleared	By Charge	Otherwise	C Rate <sup>S</sup>	Complete Solved
8500 0010 Animal Rabid	1	0	1	0	0	0	0.0%	1
8500 0030 Animal Stray	1	0	1	0	0	0	0.0%	1
8500 0040 Animal Injured	1	0	1	0	0	0	0.0%	0
8500 0050 Animal - Other	2	0	2	0	0	0	0.0%	2
8506 Domestic Disturbance	17	0	17	1	0	3	17.6%	18
8507 Suspicious Person	8	0	8	0	0	0	0.0%	2
8507 0050 Suspected Human Trafficking	1	0	1	0	0	0	0.0%	0
8508 0040 Drive/care and control vehicle/boat - cannabis available/open baggage	1	0	1	0	1	0	100.0%	0
8526 0010 Police Information #1	25	0	25	0	0	0	0.0%	27
8550 0010 Other #1	19	0	19	0	0	0	0.0%	21
8550 0020 Other #2	10	0	10	0	0	0	0.0%	9
8860 0010 Assist Other Police Agency	5	0	5	0	0	0	0.0%	6
8860 0020 Assist Ambulance	2	0	2	0	0	0	0.0%	2
8860 0030 Assist Fire Department	1	0	1	0	0	0	0.0%	1
8860 0080 Assist Public	20	0	20	0	0	0	0.0%	25
8863 0040 Person Well-Being Check	5	0	5	0	0	0	0.0%	5
8873 0040 Traffic Control - Other	1	0	1	0	0	0	0.0%	1
	120	0	120	1	1	3	3.3%	121
	1					Cleara	ance	
Violation group - Fed/Prov Statutes & Bylaws	Reported	Unfounded	Actual	Not cleared	By Charge			Complete Solved
8562 0070 Other Municipal By-Laws	16	0	16	0	1	14	93.8%	0
	16	0	16	0	1	14	93.8%	0

#### OPTIC All UCR Violation Report From 2024/10/01 to 2024/12/31

Local codes	ations					From 2024/10	)/01 to 2024	1/12/31
						Clearar		
Violation group - Alarms, Accidents & Deaths	Reported	Unfounded	Actual	Not cleared	By Charge	Otherwise	Cor Rate <sup>Solv</sup>	mplete lved
8501 0030 False Alarm - Accidental Trip	2	0	2	0	0	0	0.0%	2
8501 0040 False Alarm - Malfunction	2	0	2	0	0	0	0.0%	1
8501 0080 False Alarm - Cancelled	1	0	1	0	0	0	0.0%	1
8513 0010 Fire - Building	2	0	2	0	0	0	0.0%	2
	7	0	7	0	0	0	0.0%	6

						Cleara	nce	
Totals	Reported	Unfounded	Actual	Not cleared	By Charge	Otherwise	C Rate S	Complete Solved
	475	0	475	5	142	31	36.4%	272

: AREA6



## CONNECT WITH US

Emergency? Call 9-1-1 Non-Emergency Line 705-876-1122 x225 www.peterboroughpolice.com

# **COMMUNITY SERVICES**

17 LOCKDOWN DRILLS
20 SCHOOL VISITS

Peterborough Police Service Board - Board Report



## **Public Session**

То:	Chair and Members of the Peterborough Police Service Board
From:	Craig Ralph, Inspector of Operations
Report Date:	Wednesday, February 12, 2025
Meeting Date:	Tuesday, March 18, 2025
Subject:	Q4 Policing Activity Report – Ward of Lakefield

#### Purpose

This Report is prepared to inform the Board, as well as Mayor Sherry Senis and members of Selwyn Council of the policing activities in the Ward of Lakefield during the fourth quarter of 2024.

#### Recommendation

It is recommended that the Board receive this Report for their information, and the contents be distributed to Mayor Senis.

#### Workload

In the fourth quarter of 2024, there were 11 criminal offence-related occurrences reported, a decrease of 42.1% from the 19 criminal-offence-related calls recorded during the same period in 2023.

In the fourth quarter of 2024, the criminal offence-related occurrences included:

- \* sex assault
- \* fraud
- \*theft under

Regarding non-offence related calls for service, there were 135 in the fourth quarter of 2024 which is a 14.6% decrease from the 158 in 2023.

#### Page 1 of 3

#### Specialty Unit Requirements

There were no incidents in the fourth quarter of 2024 that required a Specialty Unit response from the Ontario Provincial Police or Durham Regional Police.

Specialty Unit responses are those that exceed the capabilities of the Peterborough Police Service, e.g. Hostage Rescue Unit.

#### Community Services

The Community Services Unit has an officer assigned to the Lakefield schools, with the focus of assisting staff in creating a learning environment that is safe and accepting for all students and staff.

During the fourth quarter of 2024, the Community Services Officers conducted two lockdown drills and eight school visits due to the time of the school year.

#### Traffic Enforcement

In the fourth quarter of 2024, the Traffic Unit conducted three RIDE traffic details resulting in 244 vehicles being checked. Speeding will continue to be monitored in areas identified and will be supported by speed measuring data collection.

Five-year Provincial Offence Notices fourth quarter summary:

2020	2021	2022	2023	2024	+/- % 2023/2024
119	109	102	38	40	+5.3

#### Collisions

In the fourth quarter of 2024, there were 10 reported collisions, compared to the 16 collisions recorded in the same period in 2023.

These collisions can be attributed to road conditions and human error (careless driving, distracted driving, and other *Highway Traffic Act* infractions).

#### Overtime

In the fourth quarter of 2024, the cost associated with overtime for investigations and statutory holiday pay was \$1,063.58.

#### Summary

The following are fourth quarter Occurrence Stats (All Violations) over the past five years:

2020	2021	2022	2023	2024	+/- %
183	164	152	175	146	-16.6

A complete summary of both Offence and Non-Offence statistics is attached.

- Prepared by: Craig Ralph, Inspector of Operations
- Reviewed by: Jamie Hartnett, Deputy Chief of Police
- Submitted by: Stuart Betts, Chief of Police

#### **Occurrence Stats (All Violations)**

	es							From 2024/	10/01 10 202	24/12/31
								Clear	ance	
Violat	tion group - Unknown	Bana	rtad	Unfounded	Actual	Not		Othonwiso	C Rate <sup>S</sup>	Complete
8532	Suspicious vehicle	Керо	2	01110u11ded	Actual 2					0
8535	Trouble with Youth		2	0	2			0	0.0%	3
	060 Executed Warrant - In First Instance (Person)		1	0	-	0		0	0.0%	1
	)30 Registry - Vulnerable Person		2	0	2					2
8888	FAMILY DISPUTE		2	0	2			0	0.0%	2
8892	911 call / 911 hang up		2	0	2			0		2
8899	DUPLICATE OCCURRENCE		1	0	1	0				1
			12	0	12					 
		I	12	0	12	0		0	0.0%	11
Violat	tion group - Violent							Clear		
violat	ion group - violent	Repo	rted	Unfounded	Actual	Not cleared		Otherwise	Rate S	complete folved
1330	Sexual Assault		1	0	1	1	0			0
			1	0	1	1	0	0	0.0%	0
								Clear	ance	
Violat	tion group - Provincial Statutes					Not			С	Complete
7400.00	por Linuar License and Control Act. 2010 Interviewted	Repo		Unfounded		cleared			Rate S	
	005 Liquor Licence and Control Act, 2019 - Intoxicated		0	0	0			0		0
	20 Compulsory Automobile Insurance Act - Not provide ins. Card		3	0	3			2		0
	010 Traffic Complaint - HTA		9	0	9	0	0	0	0.0%	5
	020 Traffic Complaint - Charged HTA		7	0	7	0	7	0	100.0%	0
	030 Traffic Complaint - Warned HTA		19	0	19	0	0	18	94.7%	15
0000 00	050 Traffic Complaint - Other HTA		1	0	1	0	0	0	0.0%	1
8900 00									0.00/	1
	130 Traffic Complaint - Possible Impaired		1	0	1	0	0	0	0.0%	
	130 Traffic Complaint - Possible Impaired		1 40	0	1 40					22
	130 Traffic Complaint - Possible Impaired								70.0%	
8900 01	130 Traffic Complaint - Possible Impaired	Repo	40	0	40	0 Not	8	20 Clear	70.0% ance	22 Complete
8900 01 Violat		Repo	40	0	40	0 Not cleared	8	20 Clear	70.0% ance Rate <sup>S</sup>	22 Complete
8900 01 <b>Violat</b> 8503 00	tion group - Property & Vehicles	Repo	40 rted	0 Unfounded	40 Actual	0 Not cleared 0	8 By Charge 0	20 Clear Otherwise	70.0% ance Rate <sup>S</sup>	22 Complete Solved

								Cleara	nce	
Violatio	on group - Property & Vehicles	F	Reported	Unfounded	Actual	Not cleared	By Charge			omplete olved
8521 001	10 MVC - PERSONAL INJURY (MOTOR VEHICLE COLLISION]		1	0	1	1	0	0	0.0%	1
8521 003	30 MVC - PROP. DAM. REPORTABLE (MOTOR VEHICLE COLLISION]		7	0	7	0	2	0	28.6%	7
8521 00€	60 MVC - FATAL (MOTOR VEHICLE COLLISION)		1	0	1	1	0	0	0.0%	0
8521 007	70 MVC - OTHERS (MOTOR VEHICLE COLLISION)		1	0	1	0	0	0	0.0%	1
8527 002	20 Found - Personal Accessories		1	0	1	0	0	0	0.0%	1
8531 007	70 Towed Veh Other		1	0	1	0	0	0	0.0%	1
			17	0	17	2	2	0	11.8%	16
								Cleara	nce	
Violatio	on group - Property	F	Reported	Unfounded	Actual	Not cleared	By Charge	Otherwise	C <b>Rate</b> S	omplete olved
2140 018	30 Theft Under \$5,000 - Persons		4	0	4	2	0	2	50.0%	0
2140 023	35 Theft Under \$5,000 - Gasoline Drive-off		1	0	1	1	0	0	0.0%	0
2142	Theft FROM Motor Vehicles Under \$5,000		1	0	1	1	0	0	0.0%	0
2160 003	30 Fraud - Forgery & Uttering		2	0	2	2	0	0	0.0%	0
2160 007	70 Fraud - Money/property/security Under \$5,000		2	0	2	2	0	0	0.0%	0
			10	0	10	8	0	2	20.0%	0
								Cleara	nce	
Violatio	on group - Persons and Escorts	F	Reported	Unfounded	Actual	Not cleared	By Charge	Otherwise	C <b>Rate</b> S	omplete olved
8520 006	50 Missing Person Located 12 & older		1	0	1	0	0	0	0.0%	1
8529	Mental Health Act		2	0	2	0	0	0	0.0%	2
8529 013	30 Mental Health Act - Voluntary Transport		2	0	2	0	0	0	0.0%	2
8529 015	50 Mental Health Act - Apprehension		3	0	3	0	0	0	0.0%	3
8546	Unwanted Persons		1	0	1	0	0	0	0.0%	1
8547	Neighbour Dispute		1	0	1	0	0	0	0.0%	2
8548	Keep the Peace		2	0	2	0	0	0	0.0%	2
8846 002	20 Elder Abuse - Property crime (Senior)		1	0	1	1	0	0	0.0%	0
8846 003	30 Elder Abuse - Other (Senior)		1	0	1	0	0	0	0.0%	1
8879 001	10 Youth victim - 12 - 17 - Crime against the person		1	0	1	1	0	0	0.0%	0
			15	0	15	2	0	0	0.0%	14

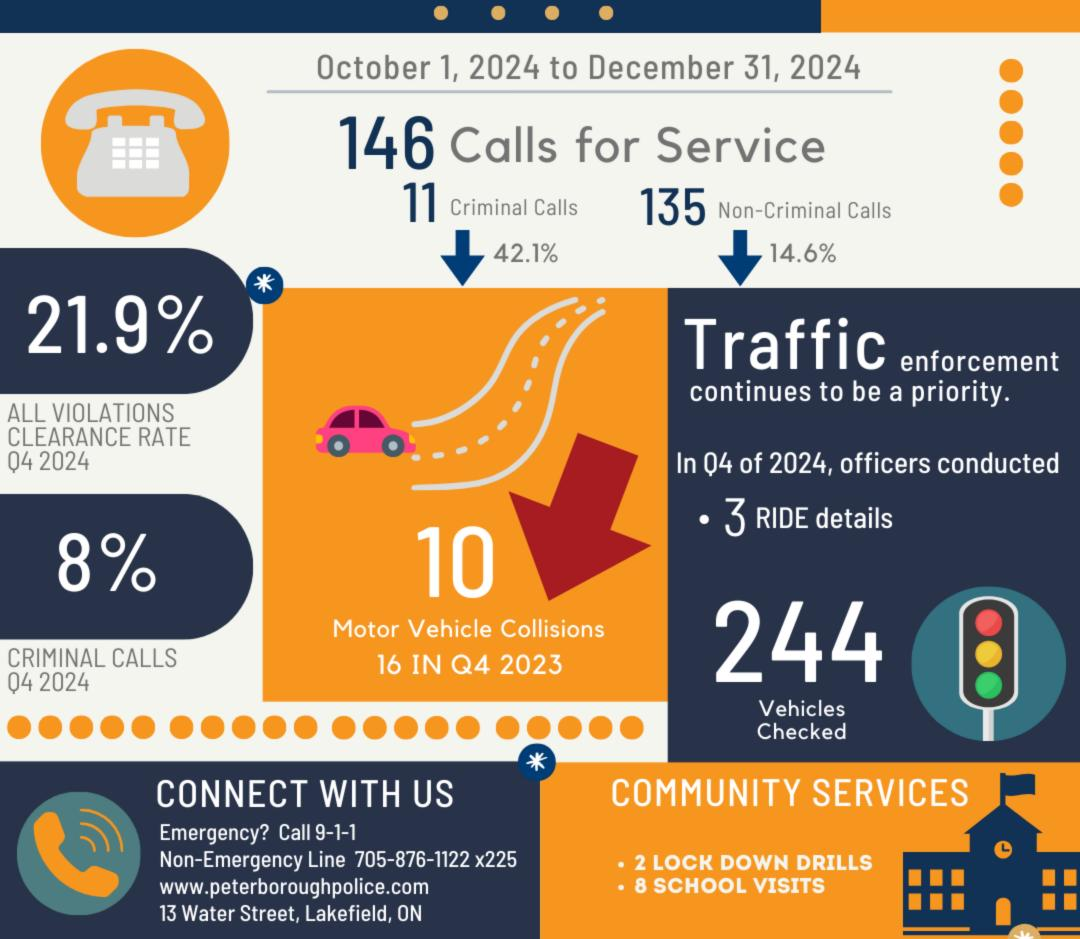
: AREA5 All codes		Occurrence Stats (All Violat	tions)					OPTIC All UC From 2024/10		•
								Cleara	nce	
Violatio	on group - Other		Demonstrat	Lin farmala d	<b>A</b> . <b>b</b> 1	Not	D. Olympic	Othermular	( Rate S	Complete Solved
0.400	Disturb the Peace			Unfounded						
3430			2	0	2	2	0	0	0.0%	0
			2	0	2	2	0	0	0.0%	0
								Cleara	nce	
Violatio	on group - Municipal Licenses					Not		<b>.</b>	(	Complete
	- Notes Complete Desidence			Unfounded					Rate	
8523 001	5 Noise Complaint - Residence		1	0	1	0	0	0	0.0%	1
			1	0	1	0	0	0	0.0%	1
								Cleara	nce	
Violatio	on group - Miscellaneous					Not			(	Complete
	Demostic Distortement		· ·	Unfounded		cleared			Rate S	
8506	Domestic Disturbance		4	0	4	1	0	0	0.0%	5
8507	Suspicious Person		2	0	2	0	0	0	0.0%	1
8526 001	) Police Information #1		13	0	13	0	0	0	0.0%	12
8550 0010	0 Other #1		5	0	5	0	0	0	0.0%	5
8550 0030	0 Other #3		1	0	1	0	0	0	0.0%	1
8860 001	) Assist Other Police Agency		2	0	2	0	0	0	0.0%	3
8860 0020	) Assist Ambulance		3	0	3	0	0	0	0.0%	3
8860 0030	) Assist Fire Department		1	0	1	0	0	0	0.0%	1
8860 0080	) Assist Public		9	0	9	0	0	0	0.0%	11
	) Person Well-Being Check		5	0	5	0	0	0	0.0%	5
8870	R.I.D.E. (RIDE)		- 1	0	1	0	0	0	0.0%	1
	0 Traffic Control - Other		1	0	1	0	0	0	0.0%	1
00/3 0040				-		-				
			47	0	47	1	0	0	0.0%	49

: AREA5 All codes	Occurrence Stats (All Violations)								on Report 24/12/31
							Cleara		
Violation group - Alarms, Accidents & Deaths					Not				Complete
		Reported	Unfounded	Actual	cleared	By Charge	Otherwise	Rate S	Solved
8501 0030 False Alarm - Accidental Trip		1	0	1	0	0	0	0.0%	1
		1	0	1	0	0	0	0.0%	1

						Cleara	nce	
Totals	Reported	Unfounded	Actual	Not cleared	By Charge	Otherwise	Co Rate So	omplete olved
	146	0	146	16	10	22	21.9%	114

# Peterborough Police Service 2024 Fourth Quarter Snapshot

## LAKEFIELD



Peterborough Police Service Board - Board Report



### **Public Session**

To:	Chair and Members of the Peterborough Police Service Board
From:	Jo-Anne Elliott, Inspector of Investigative Services
Report Date:	Friday, February 14, 2025
Meeting Date:	Tuesday, March 18, 2025
Subject:	Fourth Quarter Report – 2024 Crime Statistics

#### Purpose

The purpose of this report is to summarize the number and types of crimes reported to the Peterborough Police Service between October 1, 2024, and December 30, 2024 – the Fourth quarter of the year.

#### Recommendation

It is recommended that the Board receive the 2024 Fourth Quarter Crime Statistics Report for their information.

#### Strength Impact

N/A

#### **Budget and Financial Implications**

N/A

#### Background

There was an increase in reported violations during the Fourth Quarter (Q4) of 2024, compared to the same period in 2023. Reported violent crimes increased from 301 offences in 2023 to 350 offences in 2024, representing a 16% increase.

The reported offences captured in the tables below are a snapshot of categories of interest. The clearance rates do not necessarily reflect the clearance of crimes committed during Q4; they can reflect the clearance of crimes committed in previous quarters.



The full Occurrence Stats (All Violations) document is attached for a fulsome review.

#### VIOLENT CRIMES AGAINST PERSON:

#### Homicides:

*Homicides* include the following classifications: murder in the first and second degree, attempt murders, manslaughter, and criminal negligence causing death.

There was one violation under the category of homicide in the Q4 of 2024, and two violations cleared by charge. The violation in Q4 was a Murder in the 2<sup>nd</sup> degree. From Q4 of 2023 to Q4 of 2024 there was no decrease in this category. The Q4 clearance rate for 2024 was 200%.

Oct 1 to Dec 30	2020	2021	2022	2023	2024	+/-%
Reported Crimes	1	3	0	1	1	0%
Clearance Rate	1	2	2	2	2	0%
Clearance Rate %	100%	67%		200%	200%	

#### Sex Related Offences:

Sex related offences includes all sexual assault related offences and all other sex related offences, including child pornography related offences.

There were 48 reported sex offences reported in Q4 of 2024, compared to 56 reported sex offences in Q4 of 2023, which represents a 14% decrease. The Q4 clearance rate for 2024 was 63%.

Oct 1 to Dec 30	2020	2021	2022	2023	2024	+/-%
Reported Crimes	34	66	53	56	48	-14%
Number Cleared	30	33	37	35	30	-14%
Clearance Rate %	88%	50%	70%	63%	63%	

#### Assaults:

Assaults include aggravated assault, assault with a weapon or bodily harm, assault level 1, assault police and domestic assault.

There were 182 assaults reported in Q4 of 2024, compared to 150 in Q4 of 2023, representing a 21% increase. The Q4 clearance rate for 2024 was 86%.

Oct 1 to Dec 30	2020	2021	2022	2023	2024	+/-%
Reported Crimes	180	184	163	150	182	21%
Number Cleared	146	134	128	107	156	46%
Clearance Rate %	81%	73%	79%	71%	86%	

#### **Robberies:**

*Robberies* include robbery with a firearm, robbery with other offensive weapon and other robbery.

There were 13 robberies reported in Q4 of 2024, compared to 24 in Q4 of 2023, representing a decrease of 46%. The Q4 clearance rate for 2024 was 77%.

Oct 1 to Dec 30	2020	2021	2022	2023	2024	+/-%
Reported Crimes	13	21	17	24	13	-46%
Number Cleared	4	14	9	12	10	-17%
Clearance Rate %	31%	67%	53%	50%	77%	

#### PROPERTY CRIMES:

#### **Break and Enters:**

The Break and Enter category include both residential and business occurrences.

There were 82 break and enters reported in Q4 of 2024, compared to 90 in Q4 of 2023, representing a 9% decrease. The Q4 clearance rate for 2024 was 28%.

Oct 1 to Dec 30	2020	2021	2022	2023	2024	+/-%
Reported Crimes	84	120	69	90	82	-9%
Number Cleared	32	40	13	16	23	44%
Clearance Rate %	38%	33%	19%	18%	28%	

#### Theft from Vehicles:

There were 91 thefts from vehicles reported in Q4 of 2024, compared to 146 in Q4 of 2023, representing a 38% decrease. The Q4 clearance rate for 2024 was .9%.

Oct 1 to Dec 30	2020	2021	2022	2023	2024	+/-%
Reported Crimes	239	238	187	146	91	-38%
Number Cleared	7	1	7	2	1	-50%
Clearance Rate %	3%	.4%	4%	1%	.9%	

#### Mischief:

*Mischief* includes Mischief Over \$5000, Mischief Under \$5000, graffiti related offences, mischief involving data, and mischief including interfering with the lawful use and enjoyment of property.

There were 153 mischiefs reported in Q4 of 2024, compared to 141 in Q4 of 2023, representing a 9% increase. The Q4 clearance rate for 2024 was 28%.

Oct 1 to Dec 30	2020	2021	2022	2023	2024	+/-%
Reported Crimes	136	200	202	141	153	9%
Number Cleared	54	44	52	44	43	-2%
Clearance Rate %	40%	22%	26%	31%	28%	

#### **OTHER CRIMES:**

Other criminal statistics of note are drug offences, bail violations, frauds, and impaired driving.

#### Drug offences:

*Drug offences* include responses to and investigations of, possession, possession for the purposes of trafficking, and trafficking in heroin, cocaine, cannabis, restricted, controlled and other drugs.

There were 50 drug offences reported and/or investigated in Q4 of 2024, compared to 84 in Q4 of 2023. This represents a 41% decrease in drug occurrences/investigations. Investigators continue to commit to efforts to keep these substances out of our community.



Oct 1 to Dec 30	2020	2021	2022	2023	2024	+/-%
Reported Crimes	53	32	16	84	50	-41%
Number Cleared	53	34	12	73	60	-18%
Clearance Rate %	100%	106%	75%	87%	120%	

#### **Bail Violations:**

*Bail Violations* include fail to comply with court order, fail to appear, disobey summons, disobey court order, breach of recognizance and breach of probation.

There were 288 bail violations reported in Q4 of 2024, compared to 247 in Q4 of 2023. The Q4 clearance rate for 2024 was 102%.

Oct 1 to Dec 30	2020	2021	2022	2023	2024	+/-%
Reported Crimes	335	284	301	247	288	17%
Number Cleared	333	285	301	251	294	17%
Clearance Rate %	99%	100%	100%	102%	102%	

#### Fraud:

Fraud includes credit card fraud, counterfeiting, ATM/Debit fraud and other frauds.

There were 137 frauds reported in Q4 of 2024, compared to 168 in Q4 of 2023. The Q4 clearance rate for 2024 was 34%, as opposed to a clearance rate of 9% in Q4 of 2023. This is a direct result of an Operations Pilot Position of a Uniform Financial Crimes Coordinator who reviews, streamlines and investigates frauds with less financial impact, to ensure that our service is providing the best possible response to victims of fraud. The Financial Crimes Coordinator works closely with the Investigative Services Fraud Investigator to ensure that all frauds are investigated to a high standard. Part of this Piot project is also education and training at banks and in senior residences to ensure that some of our most vulnerable victims receive information on scams and frauds, and resources available.

Oct 1 to Dec 30	2020	2021	2022	2023	2024	+/-%
Reported Crimes	180	131	161	168	137	-19%
Number Cleared	46	18	38	15	45	200%
Clearance Rate %	26%	14%	24%	9%	34%	

#### Impaired driving:

There was an increase, of 4%, in Impaired driving offences during Q4 of 2024.

There were 28 impaired driving offences reported in Q4 of 2024, compared to 27 in Q4 of 2023. The Q4 clearance rate for 2024 was 100%.

Oct 1 to Dec 30	2020	2021	2022	2023	2024	+/-%
Reported Crimes	67	43	41	27	28	4%
Number Cleared	65	43	42	27	28	4%
Clearance Rate %	97%	100%	102%	100%	100%	

#### Summary

While this report does not capture every category of offences reported to police, it does capture offences that include crimes against person, both violent and non-violent, drug offences, and criminal traffic related offences.

Bail violations have been included in this report as it prudent to track offenders out of custody on a form of release that are reoffending. Bail violations have become a topic of concern amongst police and community. Both violent and non-violent offenders are regularly being released back to the community where the cycle of offending continues. We have seen instances of violence and even loss of life as a result.

Please find attached the summary of Q4 Criminal Statistics for an extensive review.

- Prepared by: Jo-Anne Elliott, Inspector of Investigative Services
- Reviewed by: Jamie Hartnett, Deputy Chief of Police
- Submitted by: Stu Betts, Chief of Police

All codes

#### **Occurrence Stats (All Violations)**

							Clear		124/12/31
Violatio	on group - Unknown	Demontrad	l lufe unde d	A	Not	Du Channa	Othorwise	( Rate <sup>(</sup>	Complete
8532	Suspicious vehicle	Reported 83	Unfounded 0	Actual 83	0	By Charge 0	011101 WISE	0.0%	45
	) Firearms - Property Disposal/Destruction	7	0	7	0	0	0	0.0%	10
8534	Criminal Record Check - Master Code	3	0	3	0	0	0	0.0%	3
8535	Trouble with Youth	74	0	74	0	0	0	0.0%	60
8538	Safe Streets Act	1	0	1	0	1	0	100.0%	0
8543 000	5 Executed Warrant - Bench	87	0	87	0	1	0	1.1%	116
8543 001	) Executed Warrant - Committal	4	0	4	0	0	0	0.0%	5
8543 005	) Executed Warrant - Witness	2	0	2	0	0	0	0.0%	2
8543 006	) Executed Warrant - In First Instance (Person)	123	0	123	0	1	0	0.8%	141
8543 006	5 Executed Warrant - Probation and Parole	0	0	0	0	0	0	0.0%	2
8543 007	g Executed Warrant - Others	6	0	6	0	0	0	0.0%	9
8543 008	) Executed Warrant - Apprehension and Suspension of Statutory Release	2	0	2	0	0	0	0.0%	2
8543 009	) Search Warrant Executed - Residence	8	0	8	0	0	0	0.0%	8
8571 003	) Registry - Vulnerable Person	20	0	20	0	0	0	0.0%	20
8575 010	) DRUG related occurrence	26	0	26	0	1	33	130.8%	0
8883 000	g DNA - Warrant Executed	3	0	3	0	0	0	0.0%	3
8888	FAMILY DISPUTE	177	0	177	0	3	0	1.7%	174
8892	911 call / 911 hang up	32	0	32	0	0	0	0.0%	26
8892 001	ე 911 hang up - Pocket Dial	2	0	2	0	0	0	0.0%	1
8892 002	ງ 911 call - Dropped Cell	1	0	1	0	0	0	0.0%	1
8894	Traffic Hazard - Vehicle/Debris/Animal/Pedestrian	7	0	7	0	0	0	0.0%	6
8896	Vehicle impoundment (VIP)	3	0	3	0	3	0	100.0%	0
8899	DUPLICATE OCCURRENCE	126	0	126	0	0	0	0.0%	138
8901 002	) Focused Patrol	19	0	19	0	0	0	0.0%	19
8905 001	) Compliance Check - OSOR	1	0	1	0	0	0	0.0%	1
8911	Conditional Sentence Order (CSO)	6	0	6	1	5	0	83.3%	0
8965	Protest/Demonstration	1	0	1	0	0	0	0.0%	1

# **Occurrence Stats (All Violations)**

All code		urrence Stats (All violations)					From 2024/1		024/12/31
Violat	ion group - Unknown	Reported	Unfounded	Actual	Not cleared	By Charge	Cleara		Complete Solved
8971 00	10 Bullying (School)	3	0	3	0	0		66.7%	0
		827	0	827	1	15	35	6.0%	793
Violat	ion group - Violent	Reported	Unfounded	Actual	Not cleared	By Charge	Cleara Otherwise		Complete Solved
1120	Murder 2nd Degree	1	0	1	0	1			0
1210	Attempted Murder	0	0	0	0	1	0	0.0%	0
1330	Sexual Assault	25	0	25	10	11	8	76.0%	0
1345	Sexual Interference	5	0	5	5	0	0	0.0%	0
1350	Invitation to Sexual Touching	2	0	2	0	2	0	100.0%	0
1370	Luring a child via a computer	4	0	4	2	2	0	50.0%	0
1385	Voyeurism	0	0	0	0	1	0	0.0%	0
1390	Non-Consensual Distribution of Intimate Images	1	0	1	1	0	0	0.0%	0
1410	Aggravated Assault - Level 3	3	0	3	0	4	0	133.3%	0
1420	Assault With Weapon or Causing Bodily Harm - Level 2	49	0	49	6	40	5	91.8%	0
1430	Assault - Level 1	113	0	113	28	70	19	78.8%	0
1450	Discharge Firearm with Intent	1	0	1	0	1	0	100.0%	0
1457	Pointing a Firearm	5	0	5	0	6	0	120.0%	0
1460	Assault Peace Officer	5	0	5	0	5	0	100.0%	0
1480	Other Assaults / Admin Noxious thing	1	0	1	0	1	0	100.0%	0
1516	Forcible confinement	5	0	5	0	5	0	100.0%	0
1610 00	10 Robbery - Threat of Violence	11	0	11	3	8	0	72.7%	0
1610 00	20 Robbery - Pursesnatch With Violence	1	0	1	0	1	0	100.0%	0
1610 00	30 Robbery - Pursesnatch	1	0	1	0	1	0	100.0%	0
1620	Extortion	4	0	4	4	0	0	0.0%	0
1625	Criminal Harassment	40	0	40	6	10	29	97.5%	1
1625 00	10 Criminal Harassment - Offender Unknown	0	0	0	0	0	1	0.0%	0
1626	Indecent/Harassing Communications	8	0	8	0	3	5	100.0%	0
1627 00	10 Utter Threats to Person	62	0	62	19	29	20	79.0%	0

# **Occurrence Stats (All Violations)**

All code	S						From 2024/	10/01 to 2	024/12/31
							Cleara		
Violati	on group - Violent	Reported	Unfounded	Actual	Not cleared		Otherwise		Complete Solved
1629	Arson - Disregard for Human Life	1	0	1	0	1 Dy Onlarge	0		0
1712	Obtaining sexual services for consideration from person under the age of 18 years	2	0	2	0	2	0	100.0%	0
		350	0	350	84	205	87	83.4%	1
							Cleara	ance	
Violati	on group - Provincial Statutes	Reported	Unfounded	Actual	Not cleared	By Charge	Otherwise		Complete Solved
7100 000	03 Liquor Licence and Control Act, 2019 - Minor	1	0	1	0	1	0	100.0%	0
7100 000	04 Liquor Licence and Control Act, 2019 - Having	1	0	1	0	1	0	100.0%	0
7100 000	15 Liquor Licence and Control Act, 2019 - Intoxicated	12	0	12	0	14	0	116.7%	0
7100 000	06 Liquor Licence and Control Act, 2019 - Motor vehicle/vessel	1	0	1	0	1	0	100.0%	0
7300	Other Provincial Acts	1	0	1	0	0	1	100.0%	0
3558	Environmental Protection Act	1	0	1	0	1	0	100.0%	0
3560	Trespass To Property Act	126	0	126	0	37	6	34.1%	93
3832 00 <sup>.</sup>	10 Compulsory Automobile Insurance Act - No Insurance	14	0	14	0	14	0	100.0%	0
3832 00:	20 Compulsory Automobile Insurance Act - Not provide ins. Card	26	0	26	0	16	5	80.8%	0
3832 00;	30 Compulsory Automobile Insurance Act - Other	17	0	17	0	17	0	100.0%	0
3840	Smoke-Free Ontario Act	1	0	1	0	1	0	100.0%	0
3881 00(	07 Traffic - 3 day Suspension (Drug/Other)	1	0	1	0	1	0	100.0%	0
3900 00 <sup>,</sup>	10 Traffic Complaint - HTA	348	0	348	0	0	0	0.0%	156
3900 00:	20 Traffic Complaint - Charged HTA	443	0	443	0	451	0	101.8%	0
3900 00;	30 Traffic Complaint - Warned HTA	353	0	353	0	52	157	59.2%	197
3900 00!	50 Traffic Complaint - Other HTA	26	0	26	0	0	0	0.0%	25
3900 009	90 HTA Racing, all 172(1) offences excluding speed over	5	0	5	0	5	0	100.0%	0
3900 01:	30 Traffic Complaint - Possible Impaired	41	0	41	0	0	0	0.0%	23
		1418	0	1418	0	612	169	55.1%	494
Violati	on group - Property & Vehicles						Cleara		Quandata
	on group - Froperty & Venicles	Reported	Unfounded	Actual	Not cleared	By Charge	Otherwise	Rate	Complete Solved
8502	Landlord / Tenant	40	0	40	0	0	0	0.0%	34

# **Occurrence Stats (All Violations)**

All codes						From 2024/	10/01 10 20	24/12/31
						Clear	ance	
Violation group - Property & Vehicles	Reported	Unfounded	Actual	Not cleared	By Charge	Otherwise	C Rate <sup>S</sup>	Complete Solved
8503 0010 Community Service - Display	12	0	12	0	0 Official of	0	0.0%	12
8503 0030 Community Service - Parade	1	0	1	0	0	0	0.0%	1
8503 0040 Community Service - Presentation	63	0	63	0	0	0	0.0%	64
8503 0050 Community Service - Other	50	0	50	0	0	0	0.0%	51
8514 0010 Insecure Condition - Building	10	0	10	0	0	0	0.0%	9
8514 0030 Insecure Condition - Others	1	0	1	0	0	0	0.0%	1
8521 0010 MVC - PERSONAL INJURY (MOTOR VEHICLE COLLISION]	70	0	70	1	31	0	44.3%	45
8521 0020 MVC - PROP. DAM. NON REPORTABLE (MOTOR VEHICLE COLLISION]	102	0	102	0	5	0	4.9%	120
8521 0030 MVC - PROP. DAM. REPORTABLE (MOTOR VEHICLE COLLISION]	417	0	417	0	40	0	9.6%	412
8521 0040 MVC - PROP. DAM. FAILED TO REM (MOTOR VEHICLE COLLISION)	122	0	122	2	2	0	1.6%	14
8521 0050 MVC - PERS. INJ. FAILED TO REMAIN (MOTOR VEHICLE COLLISION)	1	0	1	0	1	0	100.0%	0
8521 0060 MVC - FATAL (MOTOR VEHICLE COLLISION)	1	0	1	1	0	0	0.0%	0
8521 0070 MVC - OTHERS (MOTOR VEHICLE COLLISION)	12	0	12	0	0	0	0.0%	9
8527 0005 Found - License Plate	3	0	3	0	0	0	0.0%	3
8527 0007 Found - Computer, parts & accessories	5	0	5	0	0	0	0.0%	5
8527 0020 Found - Personal Accessories	89	0	89	0	0	0	0.0%	111
8527 0040 Found - Household Property	6	0	6	0	0	0	0.0%	7
8527 0050 Found - Jewellery	5	0	5	0	0	0	0.0%	7
8527 0060 Found - Musical Instruments	1	0	1	0	0	0	0.0%	1
8527 0070 Found - Office Machines & Equipment	1	0	1	0	0	0	0.0%	2
8527 0090 Found - Radio, TV, Sound-Reprod. Equip.	19	0	19	0	0	0	0.0%	20
8527 0100 Found - Sporting Goods, Hobby Equip.	0	0	0	0	0	0	0.0%	1
8527 0110 Found - Machinery & Tools	6	0	6	0	0	0	0.0%	7
8527 0120 Found - Bicycles	21	0	21	0	0	0	0.0%	32
8527 0130 Found - Gun	1	0	1	0	0	0	0.0%	1
8527 0140 Found - Others	75	0	75	0	0	0	0.0%	85
8528 0005 Lost - License Plate	2	0	2	0	0	0	0.0%	0
8528 0020 Lost - Personal Accessories	41	0	41	0	0	0	0.0%	1

# **Occurrence Stats (All Violations)**

						Cleara	nce	
Violation group - Property & Vehicles				Not				omplete
	Reported	Unfounded	Actual	cleared	By Charge C	otherwise	Rate S	
8528 0050 Lost - Jewellery	3	0	3	0	0	0	0.0%	0
8528 0070 Lost - Office Machines & Equipment	1	0	1	0	0	0	0.0%	0
8528 0090 Lost - Radio, TV, Sound-Reprod. Equip.	3	0	3	0	0	0	0.0%	0
8528 0140 Lost - Others	14	0	14	0	0	0	0.0%	0
8531 0010 Towed Veh Private Property	15	0	15	0	0	0	0.0%	15
8531 0020 Towed Veh Public Property	4	0	4	0	0	0	0.0%	4
8531 0040 Towed Veh Crime Scene	1	0	1	0	0	0	0.0%	1
8531 0050 Towed Veh Unsafe For Road	1	0	1	0	0	0	0.0%	1
8531 0070 Towed Veh Other	6	0	6	0	0	0	0.0%	6
8545 0010 Vehicle Recovered - Automobile	2	0	2	0	0	0	0.0%	3
8545 0020 Vehicle Recovered - Trucks	1	0	1	0	0	0	0.0%	1
8545 0100 Vehicle Recovered - Other	1	0	1	0	0	0	0.0%	1
8549 0020 Abandoned Vehicle - Automobile	2	0	2	0	0	0	0.0%	2
	1231	0	1231	4	79	0	6.4%	1089
						Cleara	nce	

						Cleara	ance	
Violation group - Property				Not				Complete
	Reported	Unfounded	Actual	cleared	By Charge	Otherwise	Rate S	soiveu
2110 0020 Arson - Building	3	0	3	0	3	0	100.0%	0
2120 0020 Break & Enter - Business	38	0	38	31	13	0	34.2%	0
2120 0030 Break & enter - Residence	40	0	40	35	8	0	20.0%	0
2120 0040 Break & Enter - Other	4	0	4	4	0	0	0.0%	0
2121 Break & Enter - Firearms	0	0	0	0	2	0	0.0%	0
2130 0180 Theft Over \$5,000 - Persons	2	0	2	2	0	0	0.0%	0
2130 0190 Theft Over \$5,000 - Trailers	1	0	1	1	0	0	0.0%	0
2135 Theft of Motor Vehicle	3	0	3	0	4	1	166.7%	0
2135 0010 Theft of - Automobile	10	0	10	10	0	0	0.0%	0
2135 0020 Theft of - Trucks	4	0	4	4	0	0	0.0%	0
2135 0030 Theft of - Motorcycles	5	0	5	5	0	0	0.0%	0
2135 0050 Theft of - Snow Vehicles	1	0	1	1	0	0	0.0%	0
	I			I				

## **Occurrence Stats (All Violations)**

#### **OPTIC All UCR Violation Report** From 2024/10/01 to 2024/12/31

All code	s · · · · ·	-					From 2024/	10/01 to 20	124/12/31
							Clear	ance	
Violati	on group - Property	Reported	Unfounded	Actual	Not cleared	By Charge	Otherwise	( Rate <sup>(</sup>	Complete Solved
2140 014	40 Theft Under \$5,000 - Bicycles	21	0	21	20	2		9.5%	0
2140 017	70 Theft Under \$5,000 - Building	8	0	8	8	1	0	12.5%	0
2140 018	30 Theft Under \$5,000 - Persons	132	0	132	112	18	4	16.7%	0
2140 020	00 Theft Under \$5,000 - Other Theft	2	0	2	1	1	0	50.0%	0
2140 023	35 Theft Under \$5,000 - Gasoline Drive-off	21	0	21	21	0	1	4.8%	0
2140 02	50 Theft Under \$5,000 - Truck Load	1	0	1	1	0	0	0.0%	0
2142	Theft FROM Motor Vehicles Under \$5,000	91	0	91	90	1	1	2.2%	0
2143	Theft Under \$5,000 SHOPLIFTING	454	0	454	293	137	28	36.3%	0
2153	Possession of Stolen Goods over \$5,000	5	0	5	0	7	0	140.0%	0
2156	Possession of Stolen Goods under \$5,000	10	0	10	0	15	0	150.0%	0
2160 00 <sup>-</sup>	10 Fraud - Steal/Forge/Poss./Use Credit Card	53	0	53	44	13	0	24.5%	0
2160 003	30 Fraud - Forgery & Uttering	6	0	6	5	1	0	16.7%	0
2160 006	50 Fraud - Money/property/security Over \$5,000	20	0	20	15	7	0	35.0%	0
2160 007	70 Fraud - Money/property/security Under \$5,000	48	0	48	42	23	0	47.9%	0
2160 007	75 Fraud - Transportation	1	0	1	0	0	1	100.0%	0
2160 009	90 Fraud - Other	1	0	1	1	0	0	0.0%	0
2165	Identity Theft	2	0	2	2	0	0	0.0%	0
2166	Identity Fraud	6	0	6	6	0	0	0.0%	0
2170	Mischief	137	0	137	101	31	5	26.3%	0
2170 000	02 Mischief Graffiti - Non-Gang Related	8	0	8	8	0	0	0.0%	0
2170 004	40 Mischief - Interfere with lawful use, enjoyment of property	8	0	8	0	7	0	87.5%	0
		1146	0	1146	863	294	41	29.2%	0
							Clear	ance	
Violati	on group - Persons and Escorts	Reported	Unfounded	Actual	Not cleared	By Charge	Otherwise	( Rate <sup>S</sup>	Complete Solved
8510 00 <sup>-</sup>	10 Prisoner Escort, Adult (Local)	154	0	154	0	0	0	0.0%	157
8510 002	20 Prisoner Escort, Adult (Out Of Town)	15	0	15	0	1	0	6.7%	18
8510 003	30 Prisoner Escort, Youth (Local)	2	0	2	0	0	0	0.0%	2
8510 004	40 Prisoner Escort, Youth (Out Of Town)	7	0	7	0	0	0	0.0%	8

# **Occurrence Stats (All Violations)**

All codes					Fro	m 2024/1	0/01 to 202	24/12/31
						Cleara		
Violation group - Persons and Escorts	Reported	Unfounded	Actual	Not cleared	By Charge Ot	herwise	C Rate S	omplete olved
8520 0010 Missing Person under 12	1	0	1	0	0	0	0.0%	1
8520 0020 Missing Person 12 & older	3	0	3	0	0	0	0.0%	3
8520 0050 Missing Person Located Under 12	6	0	6	0	0	0	0.0%	6
8520 0060 Missing Person Located 12 & older	74	0	74	0	0	0	0.0%	71
8529 Mental Health Act	87	0	87	1	1	1	2.3%	83
8529 0020 Mental Health Act - No Contact with Police	2	0	2	0	0	0	0.0%	2
8529 0110 Mental Health Act - Attempt Suicide	2	0	2	0	0	0	0.0%	4
8529 0120 Mental Health Act - Threat of Suicide	30	0	30	0	0	0	0.0%	32
8529 0130 Mental Health Act - Voluntary Transport	52	0	52	0	0	0	0.0%	55
8529 0140 Mental Health Act - Placed on Form	14	0	14	0	0	0	0.0%	17
8529 0150 Mental Health Act - Apprehension	103	0	103	0	0	0	0.0%	111
8530 0010 Sudden Death - Accidental	2	0	2	0	0	0	0.0%	3
8530 0020 Sudden Death - Suicide	2	0	2	0	0	0	0.0%	4
8530 0030 Sudden Death - Natural Causes	33	0	33	0	0	0	0.0%	36
8530 0040 Sudden Death - Others	1	0	1	1	0	0	0.0%	0
8530 0060 Sudden Death - Apparent Overdose/Overdose	5	0	5	3	0	0	0.0%	5
8540 0020 Warrant - Committal	1	0	1	0	0	0	0.0%	1
8541 Property Damage	2	0	2	0	0	0	0.0%	1
8546 Unwanted Persons	407	0	407	0	0	0	0.0%	290
8546 0200 Hate or Bias Motivated Incident - Non Criminal	0	0	0	0	0	0	0.0%	2
8547 Neighbour Dispute	112	0	112	1	0	0	0.0%	107
8548 Keep the Peace	54	0	54	1	0	0	0.0%	53
8846 0010 Elder Abuse - Crime against the person (Senior)	20	0	20	8	9	4	65.0%	0
8846 0020 Elder Abuse - Property crime (Senior)	72	0	72	62	15	0	20.8%	0
8846 0030 Elder Abuse - Other (Senior)	2	0	2	0	0	0	0.0%	1
8878 0010 Youth victim- Under 12 - Crime against the person	2	0	2	1	1	0	50.0%	0
8878 0020 Youth victim - Under 12 - Property crime	0	0	0	0	1	0	0.0%	0
8879 0010 Youth victim - 12 - 17 - Crime against the person	38	0	38	10	9	22	81.6%	0
	•			'				

**Occurrence Stats (All Violations)** 

#### OPTIC All UCR Violation Report From 2024/10/01 to 2024/12/31

						Cleara	nce	
Violation group - Persons and Escorts				Not				omplete
	Reported	Unfounded	Actual	cleared	By Charge	Otherwise	Rate S	olved
8879 0020 Youth victim - 12 - 17 - Property crime	2	0	2	2	0	0	0.0%	0
	1307	0	1307	90	37	27	4.9%	1073

<b>M</b> - 1 - 41							Clear		
violati	on group - Other	Reported	Unfounded	Actual	Not cleared	By Charge	Otherwise	C Rate S	Complete Solved
3370	Possess Firearm while prohibited	5	0		0	5			0
3375 001	0 Offensive Weapons - Possession of Weapons	11	0	11	0	12	0	109.1%	0
3375 002	0 Offensive Weapons - Carry concealed	2	0	2	0	2	0	100.0%	0
3375 004	0 Offensive Weapons - Prohibited	0	0	0	0	1	0	0.0%	0
3375 005	0 Offensive Weapons - Restricted	1	0	1	0	1	0	100.0%	0
3410 001	0 Bail Violations - Fail To Comply	66	0	66	0	65	2	101.5%	0
3410 002	0 Bail Violations - Fail To Appear	7	0	7	0	7	0	100.0%	0
3410 004	0 Bail Violations - Appearance Notice	9	0	9	0	9	0	100.0%	0
3410 007	0 Breach of Recognizance (811)	6	0	6	0	8	0	133.3%	0
3420 003	0 Uttering Counterfeit Money	1	0	1	1	0	0	0.0%	0
3430	Disturb the Peace	198	0	198	195	2	1	1.5%	0
3450 001	0 Indecent acts - Other	1	0	1	1	0	0	0.0%	0
3450 002	0 Indecent acts - exposure to person under 16	0	0	0	0	0	1	0.0%	0
3450 003	0 Nudity - public/private property	1	0	1	0	1	0	100.0%	0
3455 003	0 Child Pornography - Possess child pornography	5	0	5	5	0	0	0.0%	0
3455 009	0 Child Pornography - Other	1	0	1	1	0	0	0.0%	0
3456	Child Pornography - Making or distributing	1	0	1	1	0	0	0.0%	0
3470	Obstruct Public Peace Officer	10	0	10	0	11	0	110.0%	0
3490	Trespass at Night	1	0	1	0	1	0	100.0%	0
3510	Fail to Attend Court	43	0	43	0	43	0	100.0%	0
3520	Breach of Probation	152	0	152	2	155	1	102.6%	0
3520 001	0 Breach of Probation - In relation to children	1	0	1	0	1	0	100.0%	0
3720	Offensive Weapons - Careless use of firearms	1	0	1	0	2	0	200.0%	0
3730 002	0 Disobey court order/Misconduct executing process	4	0	4	0	4	0	100.0%	0

All codes

**Occurrence Stats (All Violations)** 

All code	s	Occurrence Stats (All Violation	15)					From 2024/1		024/12/31
Violati	on group - Other					Not		Cleara		Complete
		Repo	orted	Unfounded	Actual	cleared	By Charge			Solved
3730 018	30 Public Mischief - mislead peace officer		1	0	1	0	1	0	100.0%	0
3780	Other Criminal Code * Sec. 337 - Sec. 352		1	0	1	0	1	0	100.0%	0
3814	Causing unnecessary suffering to Animals		1	0	1	0	1	1	200.0%	0
3890	Other Criminal Code * Sec.462 - Sec.753		1	0	1	0	1	0	100.0%	0
			531	0	531	206	334	6	64.0%	0
\/: -   - +:	Municipal Lineares							Cleara		
violati	on group - Municipal Licenses	Repo	orted	Unfounded	Actual	Not cleared	By Charge	Otherwise	Rate	Complete Solved
8523 00 <sup>-</sup>	10 Noise Complaint - Vehicle		5	0	5	0	0	0	0.0%	5
8523 00 <sup>-</sup>	15 Noise Complaint - Residence		93	0	93	0	0	0	0.0%	73
8523 00 <sup>-</sup>	16 Noise Complaint - Business		3	0	3	0	0	0	0.0%	4
8523 002	20 Noise Complaint - Animal		9	0	9	0	0	0	0.0%	8
8523 003	30 Noise Complaint - Others		81	0	81	0	0	0	0.0%	26
			191	0	191	0	0	0	0.0%	116
								Cleara	ance	
Violati	on group - Miscellaneous	Reno	orted	Unfounded	Actual	Not	By Charge	Otherwise		Complete Solved
8500 000	)6 Animal - Left in Vehicle		1	0	1	0	0 Dy Onlarge	0	0.0%	0
8500 00 <sup>-</sup>	10 Animal Rabid		1	0	1	0	0	0	0.0%	1
8500 002	20 Animal Bite		2	0	2	0	0	0	0.0%	2
8500 003	30 Animal Stray		2	0	2	0	0	0	0.0%	2
8500 004	10 Animal Injured		2	0	2	0	0	0	0.0%	1
8500 00	50 Animal - Other		13	0	13	0	0	0	0.0%	11
8506	Domestic Disturbance		310	0	310	7	73	18	29.4%	282
8507	Suspicious Person		643	0	643	0	0	0	0.0%	260
8507 00	50 Suspected Human Trafficking		1	0	1	0	0	0	0.0%	0
8508 004	$_{ m 10}$ Drive/care and control vehicle/boat - cannabis available/ope	n baggage	3	0	3	0	3	0	100.0%	0
8509 00 <sup>-</sup>	10 Phone - Nuisance - No Charges Laid		7	0	7	0	0	0	0.0%	11

# **Occurrence Stats (All Violations)**

All codes					F	-rom 2024/1	.0/01 to 20	024/12/31
						Cleara	ance	
Violation group - Miscellaneous	Demonte d	1 In <b>6</b>	A . t 1	Not	D. Observe	Othemuine	C Rate <sup>S</sup>	Complete
8526 0010 Police Information #1	353	Unfounded 0	353	Cleared 0	By Charge 0	Otherwise 0	0.0%	404
8550 0010 Other #1	550	0	550	0	0	0	0.0%	644
8550 0020 Other #2				-				
	296	0	296	0	0	0	0.0%	270
8550 0030 Other #3	26	0	26	0	0	0	0.0%	27
8550 0040 Other #4	21	0	21	0	0	0	0.0%	27
8552 Bomb Threat	0	0	0	0	0	0	0.0%	1
8851 Road Rage	3	0	3	0	0	0	0.0%	2
8860 0010 Assist Other Police Agency	113	0	113	0	1	0	0.9%	112
8860 0020 Assist Ambulance	77	0	77	0	0	0	0.0%	81
8860 0025 Assist Children's Aid Society	2	0	2	0	0	0	0.0%	2
8860 0030 Assist Fire Department	22	0	22	0	0	0	0.0%	22
8860 0050 Assist Govt. Agency - Provincial	1	0	1	0	0	0	0.0%	2
8860 0070 Assist Govt. Agency - Municipal	1	0	1	0	0	0	0.0%	0
8860 0080 Assist Public	425	0	425	0	0	0	0.0%	491
8863 0040 Person Well-Being Check	272	0	272	0	0	0	0.0%	259
8870 R.I.D.E. (RIDE)	10	0	10	0	2	0	20.0%	6
8873 0040 Traffic Control - Other	5	0	5	0	0	0	0.0%	5
	3163	0	3163	7	79	18	3.1%	2926
						Cleara	ance	
Violation group - Fed/Prov Statutes & Bylaws	Reported	Unfounded	Actual	Not cleared	By Charge	Otherwise	0 Rate <sup>S</sup>	Complete Solved
8562 0010 Noise By-Law	8	0	8	0	1	2	37.5%	5
8562 0070 Other Municipal By-Laws	21	0	21	0	5	15	95.2%	0
	29	0	29	0	6	17	79.3%	5
						Cleara	ance	
Violation group - Drugs	Reported	Unfounded	Actual	Not cleared	By Charge	Otherwise	C Rate <sup>S</sup>	Complete Solved
4120 Possession - Cocaine	4	0	4	0	2	2	100.0%	0
4130 Possession - Other Controlled Drugs and Substances Act	23	0	23	0	0	31	134.8%	0
	I			I				

# **Occurrence Stats (All Violations)**

#### OPTIC All UCR Violation Report From 2024/10/01 to 2024/12/31

							Cleara	ance	
Violati	on group - Drugs	Reported	Unfounded	Actual	Not cleared	By Charge	Otherwise	Co Rate <sup>So</sup>	omplete olved
4150	Possession - Methamphetamine (Crystal Meth)	2	0	2	0	2	0	100.0%	0
4170	Possession-Opioid (other than heroin)	1	0	1	0	1	0	100.0%	0
4210	Trafficking - Heroin	2	0	2	0	2	0	100.0%	0
4220	Trafficking - Cocaine	5	0	5	0	6	0	120.0%	0
4230	Trafficking - Other Controlled Drugs and Substances Act	7	0	7	0	8	0	114.3%	0
4250	Trafficking - Methamphetamine (Crystal Meth)	5	0	5	0	5	0	100.0%	0
4911	Possession of illicit or over 30g dried cannabis (or equivalent) by adult	1	0	1	0	1	0	100.0%	0
		50	0	50	0	27	33	120.0%	0
		1							

							Cleara	ance	
Violati	ion group - Driving Offences	Reported	Unfounded	Actual	Not cleared	By Charge	Otherwise	C Rate <sup>S</sup>	Complete Solved
9130 002	20 Dangerous Operation - Motor Vehicle	1	0	1	0	1 By Onlarge	0	100.0%	0
9133	DANGEROUS OPERATION - EVADE POLICE (PURSUIT)	3	0	3	3	1	0	33.3%	0
9230 002	20 Impaired Operation (Alcohol) - Motor Vehicle	13	0	13	0	13	0	100.0%	0
9237	Operation while impaired (unspecified)	14	0	14	0	14	0	100.0%	0
9267	Failure or refusal to comply with demand (unspecified)	1	0	1	0	1	0	100.0%	0
9313	Fail to Stop or Remain - C.C.	0	0	0	0	1	0	0.0%	0
9313 004	40 Fail to Stop or Remain C.C Vehicle / Vessel / Aircraft	1	0	1	0	1	0	100.0%	0
9320	Drive While Prohibited (Crim. Code)	4	0	4	0	4	0	100.0%	0
		37	0	37	3	36	0	97.3%	0
		1			1				

						Cleara	arance			
Violation group - Alarms, Accidents & Deaths	Reported	Unfounded	Actual	Not cleared			Complete Rate <sup>Solved</sup>			
8501 0030 False Alarm - Accidental Trip	43	0	43	0	0	0	0.0%	43		
8501 0040 False Alarm - Malfunction	34	0	34	0	0	0	0.0%	11		
8501 0080 False Alarm - Cancelled	12	0	12	0	0	0	0.0%	13		
8513 0010 Fire - Building	2	0	2	0	0	0	0.0%	2		
8513 0020 Fire - Vehicle	1	0	1	0	0	0	0.0%	1		

All codes

433 **20.8%** 

6570

All codes	Occurrence Stats (All Violat	.10113)					From 2024/10	)/01 to 20:	24/12/31
							Clearan	ice	
Violation group - Alarms, Accidents & Deaths					Not				omplete
		Reported	Unfounded	Actual	cleared	By Charge	Otherwise	Rate <sup>S</sup>	olved
8513 0030 Fire - Other		4	0	4	0	0	0	0.0%	3
		96	0	96	0	0	0	0.0%	73
							Clearan	ıce	
					Not				omplete
Totals		Reported	Unfounded	Actual	cleared	By Charge	Otherwise	Rate S	oivea

10376

0 10376 1258

1724

Peterborough Police Service Board - Board Report



# **Public Session**

То:	Chair and Members of the Peterborough Police Service Board
From:	Jo-Anne Elliott, Inspector of Investigative Services
Report Date:	Thursday, February 27, 2025
Meeting Date:	Tuesday, March 18, 2025
Subject:	Collection of Identifying Information in Certain Circumstances Report

## Purpose

This report is to provide an overview to the Board of the reporting requirements under Ontario Regulation 400/23 of the *Community Safety and Policing Act*, Collection of Identifying Information in Certain Circumstances – Prohibition and Duties.

## Recommendation

It is recommended that the Board receive this annual report for their information.

#### Strength Impact

None

## Budget and Financial Implications

None

#### Background

On January 1, 2017, Regulation 58/16 came into effect setting new standards for voluntary police-public interactions. Regulation 58/16 prohibited police officers from arbitrarily stopping and requesting identifying information from a member of the public. This Regulation was repealed on March 31, 2024.

On April 1, 2024, Regulation 400/23 came into force as part of the changes under the *Community Safety and Policing Act.* 



The Regulation applies with respect to an attempt by a police officer to collect identifying information about an individual from the individual, if that attempt is done for the purpose of inquiring into offences that have been or might be committed, inquiring into suspicious activities to detect offences, or gathering information for intelligence purposes.

Officers are required to submit a Street Check into the Records Management System when they collect, or attempt to collect, identifying information from an individual, if it is for the purposes of:

- 1. inquiring into offences that had been or might be committed in the absence of a reasonable suspicion;
- 2. inquiring into suspicious activities to detect offences in the absence of a reasonable suspicion; and/or
- 3. gathering information for intelligence purposes.

Notwithstanding the above, an interaction is not a regulated Street Check, if:

- 1. the individual is required by statute to identify themselves (e.g., traffic stop);
- 2. the individual is under arrest, physically or psychologically detained;
- 3. the officer is executing a warrant; or
- 4. the officer is investigating a specific crime.

All Street Checks submitted to the Records Management System are to be reviewed by the Lead Regulated Interaction verifier, which is the Investigative Services Sergeant in Charge of the Street Crime Unit. The Street Check verifier is designated by the Chief of Police to ensure that the interactions are not bias-based or racially motivated.

#### Summary

There were no Street Checks from 2020-2024 and therefore, no requirements for analysis to ensure unbiased and non-discriminatory interactions for further disclosure on behalf of the Chief of Police in 2024.

Prepared by:Jo-Anne Elliott, Inspector of Investigative ServicesReviewed by:Jamie Hartnett, Deputy Chief of PoliceSubmitted by:Stuart Betts, Chief of Police

Page **2** of **2** 

Peterborough Police Service Board - Board Report



# **Public Session**

То:	Chair and Members of the Peterborough Police Service Board
From:	Jo-Anne Elliott, Inspector Investigative Services
Report Date:	Friday, February 21, 2025
Meeting Date:	Tuesday, March 18, 2025
Subject:	2024 Joint Forces Operations

#### Purpose

This Report has been submitted to inform the Board of the number and details of Joint Force Operations established in 2024 as part of our ongoing commitment and assistance working with Criminal Intelligence Service Ontario (CISO) and other police agencies in a combined effort to keep our communities safe.

#### Recommendation

It is recommended that the Board receive this report for their information.

#### Strength Impact

Not Applicable

#### **Budget and Financial Implications**

Not Applicable

## Background

Ontario Regulation 392/23 Adequate and Effective Policing requires the Chief of Police to establish procedures and processes in respect of the utilization of Joint Force Operations. The Chief has a Procedure in place, LE-009 Joint Force Operations, which provides further guidance and direction regarding the contents of that Procedure and satisfies the Regulation.

Prior to participating in any Joint Force Operation, prior approval of the Chief of Police is required.



In addition to this Board Report, details regarding the Joint Force Operations, are to be contained in the Annual Report.

#### Summary

There was a total of 1 Joint Forces Operation in 2024, which continued into 2025:

## Project Crimson

This was a Peterborough-focused project regarding the trafficking of illicit substances. In Joint Forces with the Ontario Provincial Police:

- ➢ 5 search warrants executed
- ➤ 1 person arrested
- > 7 charges laid
- ➢ .5 kilograms of Fentanyl
- > 1.6 kilograms of Cocaine
- > 30 Percocet pills
- Over \$5000 in Canadian currency
- > 9 Electronic devices (eight cell phones and one laptop)
- Drug scales

## A Five-Year Comparison

In 2023 and 2024 we had 1 Joint Force Operation each year.

	2020	2021	2022	2023	2024
Joint Forces Operations	6	5	5	1	1

- Prepared by: Jo-Anne Elliott, Inspector Investigative Services
- Reviewed by: Jamie Hartnett, Chief of Police
- Submitted by: Stuart Betts, Chief of Police



Peterborough Police Service Board - Board Report



# **Public Session**

То:	Chair and Members of the Peterborough Police Service Board
From:	Jo-Anne Elliott, Inspector Investigative Services
Report Date:	Friday, February 21, 2025
Meeting Date:	Tuesday, March 18, 2025
Subject:	2024 Internal Task Force Operations

#### Purpose

This Report has been provided to inform the Board of the number and details of Internal Task Force Operations established in 2024.

#### Recommendation

That the Board receive this report for their information.

#### Strength Impact

Not Applicable

## **Budget and Financial Implications**

Not Applicable

#### Background

Ontario Regulation 392/23 Adequate and Effective Policing requires the Chief of Police to establish procedures and processes in respect of the utilization of Internal Task Forces. The Chief has a Procedure in place, LE-010 - Internal Task Forces, which provides guidance and direction on Internal Task Forces, that satisfies the requirements of the Regulation.

An Internal Task Force is defined as a planned and on-going operation established within the police service related to the investigation of criminal activity which goes beyond routine police matters. Further, an Internal Task Force shall not be established without the prior approval of the Deputy Chief of Police or designate.



In addition to this Annual Board Report, details regarding the Internal Task Forces, established during the year, including costs, are to be contained in the Annual Report.

#### Summary

There was one Internal Task Force Operation in 2024:

## Project Docker (Drug Investigation)

This project began in June of 2023 and was completed in January 2024. This was an investigation was conducted into individuals who were trafficking controlled substances within the City of Peterborough. Utilizing various investigative techniques members were able to identify the parties involved and subsequently executed several search warrants within the city and county of Peterborough. The results of the search warrants were as follows:

- ➢ 8 search warrants executed
- ➢ 6 people charged
- Seized
  - ➤ 4.5 kilograms of cocaine
  - > 42 grams of Fentanyl
  - > \$21, 390.25 cash
  - > 1 vehicle seized valued at \$70,000

## A Five-Year Comparison of Internal Task Force Investigations

The number of Internal Task Forces established each year has fluctuated throughout the past five years.

	2020	2021	2022	2023	2024
Internal Task Force	2	3	2	4	1

- Prepared by: Jo-Anne Elliott, Inspector Investigative Services
- Reviewed by: Jamie Hartnett, Deputy Chief of Police
- Submitted by: Stuart Betts, Chief of Police





Peterborough Police Service - Board Report

# **Public Session**

To:	Chair and Members of the Peterborough Police Service Board
From:	Niquel Pritchard Pataki, Manager of Strategic Risk Management Services
Report Date:	February 24 <sup>th</sup> 2025
Meeting Date:	March 18 <sup>th</sup> 2025
Subject:	Purge of 2024 Peterborough Police Service (PPS) Records

## Purpose

The purpose of this report is to inform the Board that the 2024 purge of police records has been completed.

## Recommendation

It is recommended that the Board receive the report for their information.

# Strength Impact

N/A

# **Budget and Financial Implications**

There are no budget implications.

## Background

The Board's Bylaw #110-2014, A Bylaw to Regulate the Retention and Destruction of Records of the Peterborough Police Service and the Delegation of Duties and Powers Under the **Municipal Freedom of Information and Protection of Privacy Act**, **1989**, sets the various records retention periods for the Service.

A current retention of records bylaw and an associated procedure is an essential component to maintain and manage the Service's electronic and paper records.

Records retention schedules are necessary for establishing the duration of the retention period, the location and owner of the master copies of records, and the final disposition once they reach the end of their lifecycle.

The Service procedure is in the process of being reviewed to ensure that retention periods reflect the current standards and legislation when applicable.

## Summary

The purge of the 2024 PPS records has been completed as per the Board's bylaw and the Service's procedure, AI-007. Copies of the forms have been saved electronically.

Prepared by: Niquel Pritchard Pataki, Manager of Strategic Risk Management Services

# Reviewed by: Jamie Hartnett, Deputy Chief of Police

Submitted by: Stu Betts, Chief of Police



# Memo (Public Session)

То:	Chair and Members of the Board
From:	Lisa Wilson, Executive Assistant to the Board
Date:	February 25, 2025
Meeting Date:	March 18, 2025
Subject:	Public Announcement of the Auction Fund Grant

Excerpt from the Financial Policy regarding the Auction Fund Account, section 15.6:

c) Grants will be announced in the next open session as well as correspondence with the applicants.

# Announcement:

On February 18, 2025 the Board approved an auction fund grant in the amount of \$1,000 to Trent University to support one camper's experience at Camp fYrefly this summer.

Attachment: Letter to Trent University dated February 25, 2025.

Lisa Wilson, Executive Assistant to the Board



Mary ten Doeschate, Chair Mayor Jeff Leal Council

Councillor Gary Baldwin

Drew Merrett, Vice-Chair

Steve Girardi

February 25, 2025

Trent University Mackenzie House 1600 West Bank Drive Peterborough, ON K9L 0G2

# Attention: Jonathan Jones '08 BBA, Development Officer – Major Gifts

Dear Jonathan:

# Re: Police Service Board Auction Fund Donation to Camp fYrefly Ontario

On February 18, 2025 the Board passed a motion approving an auction fund donation of \$1,000 to Camp fYrefly Ontario to support one camper's experience this summer.

A cheque for this donation is enclosed. The Board is pleased to support Trent University and Camp fYrefly and wish you a successful camp season in 2025.

Sincerely,

Wind

Lisa Wilson Executive Assistant

Encl.

Peterborough Police Service Board 500 Water Street, P.O. Box 2050 Peterborough, Ontario K9J 7Y4 Telephone: 705-876-1122 ext. 220 Fax: 705-876-6005 www.peterboroughpolice.com